NOTICE OF MEETING Board of Governors Meeting Truman State University April 6, 2024

The Board of Governors for Truman State University will meet on Saturday, April 6, 2024, on the University campus in Kirksville, Missouri. The meeting, scheduled for 1:00 p.m., will be held in the Conference Room (3000) of the Student Union Building. The public is invited to attend.

The tentative agenda for the meeting is attached to this notice. Items P through S on the following schedule are eligible for consideration in closed session under the provisions of Section 610.010 through 610.030 of the Revised Statutes of Missouri, commonly known as the Open Meetings Law. During the open session of the meeting, the Board of Governors will select the items of business to be conducted in closed session and will state its reasons for considering such items in closed session.

Persons with disabilities needing assistance with the meeting should contact the President's Office at Truman State University (200 McClain Hall, presoffice@truman.edu, or 660-785-4100).

Dated this 29th day of March 2024.

Susan L. Thomas, Ph.D. President of the University

TENTATIVE AGENDA **Truman State University Board of Governors Meeting**

Tuesday	y, A	pril	2

11:30 a.m.

Board of Governors Budget and Capital Projects Committee Conference Call Meeting, President's Office, McClain Hall 200

Wednesday, April 3

1:30 p.m.

Finance and Auditing Committee Meeting, President's Office, McClain Hall 200

(Governors Burkemper, McClaskey, and Gingrich)

Thursday, April 4

9:00 a.m.

Board of Governors Academic Affairs and Student Affairs Committee Conference Call

Meeting, President's Office, McClain Hall 200

Friday, April 5

9:30 a.m.

General Counsel Evaluation Committee Zoom Meeting, President's Office, McClain Hall 200

ITEM T

ITEM U

Saturday, Ap	<u>ril 6</u>	
1:00 p.m.	Open Session	n of Board of Governors Meeting, Conference Room, Student Union Building
	ITEM A	Call to Order and Chair Report
	ITEM B	Minutes for Open Session of Last Meeting
	ITEM C	President's Report
	ITEM D	Advancement, Foundation Board, and Alumni Board Report
	ITEM E	Faculty Senate Report
	ITEM F	Academic Affairs and Student Services Committee Report
	ITEM G	Finance and Auditing Committee Report
	ITEM G.1	Financial Report
	ITEM H	Budget and Capital Projects Committee Report
	ITEM H.1	Construction Projects Report
	ITEM H.2	Contracts for Construction Projects and Equipment Purchases Report
	ITEM I	Consent Agenda
	ITEM I.1	Treasurers for Fiscal Year 2025
	ITEM I.2	2024 Summer Roof Replacement Project
	ITEM I.3	2024 Summer Paving Project
	ITEM J	Investment Management Services
	ITEM K	Enrollment Fees
	ITEM L	Bookstore Contractor
	ITEM M	Agenda Items for Future Meetings
	ITEM N	Dates for Future Meetings
	ITEM O	Agenda Items for Closed Session
		on of Board of Governors Meeting, Conference Room, Student Union Building
	ITEM P	Minutes for Closed Session of Last Meeting
	ITEM Q	Interim General Counsel Report
	ITEM R	Personnel Actions Report
	ITEM R.1	General Counsel Search Committee
	ITEM S	Real Estate

Motion to Resume Open Session+

Motion to Adjourn

Open Session of Board of Governors Meeting, Conference Room, Student Union Building

ITEM A Call to Order and Chair Report

DESCRIPTION AND BACKGROUND

Governor Nancy Gingrich, Chair of the Board, will call the meeting to order, recognize any Board members participating by phone or absent, and provide a Chair Report as needed.

RECOMMENDED ACTION

ITEM B Minutes for Open Session of Last Meeting

RECOMMENDED ACTION

BE IT RESOLVED that the minutes for the open session of the meetings on February 3, 2024, March 27, 2024, March 28, 2024 (AM), and March 28, 2024 (PM) be approved.

Moved by Seconded by			
		Aye	Nay
Vote:	Burkemper	The second secon	
	Christofferson		***************************************
	Cozette		***************************************
	Dameron		
	Gingrich		
	Lovegreen		

ATTACHMENT

Minutes for Open Session of Meeting on February 3, 2024

Minutes for Open Session of Meeting on March 27, 2024

Minutes for Open Session of Meeting on March 28, 2024 (AM)

Minutes for Open Session of Meeting on March 28, 2024 (PM)

DRAFT MINUTES
OF THE
BOARD OF GOVERNORS

Page 1

OPEN SESSION OF MEETING ON FEBRUARY 3, 2024

The Board of Governors for Truman State University met on Saturday, February 3, 2024, on the University campus in Kirksville, Missouri. The working session called to order at 9:30 a.m. by the Chair of the Board of Governors, Nancy Gingrich, was held in the Alumni Room of the Student Union Building. The open session of the business meeting was called to order shortly after 1:00 p.m. and was conducted in the Conference Room (3000) in the Student Union Building.

Five voting members participated in the meeting. Sarah Burkemper, Philip J. Christofferson, Cheryl J. Cozette, and Nancy Gingrich attended. Jennifer Kopp Dameron participated by phone. Bill Lovegreen, the sixth voting member, was absent from the meeting. The seventh voting member position is vacant.

Two non-voting members participated in the meeting. Ella Schnake, the Student Representative, was in attendance. Mike McClaskey, an out-of-state member, participated by phone. The second out-of-state member position is vacant.

Call to Order and Chair Report

Governor Gingrich called the meeting to order, welcomed all in attendance, and recorded Governor Lovegreen's absence as excused.

Recognition of 2023 Board Chair – Cheryl J. Cozette

Governor Gingrich presented Governor Cozette with a framed gavel in recognition of her service as Board Chair for the 2023 Calendar Year.

Resolution of Appreciation – K. Brooks Miller, Jr.

Governor Miller resigned from his role on the Board on December 31, 2023. The hope is that Governor Miller will return in April or October when the Board can appropriately recognize him for his service. Governor Christofferson moved for the adoption of the following resolution:

WHEREAS, the Honorable K. Brooks Miller, Jr. served as a member of the Truman State University Board of Governors from April 26, 2018, to December 31, 2023, serving as Secretary in 2019, Vice Chair in 2020, and Chair in 2021; and

WHEREAS, during his tenure on the Board, Governor Miller displayed a genuine commitment to the University's quest for excellence and focus on student learning that will have a lasting impact on the future direction and successes of Truman State University; and

WHEREAS, Governor Miller's sincere devotion and dedication to Truman, along with his consistent desire for the University to be accountable and strong convictions and careful consideration and discussion of a topic, were all hallmarks of his service and

WHEREAS, as an alumnus of Truman State University, Governor Miller consistently represented his alma mater with distinction and honor, displaying unwavering support for the University and providing a model of service to others

DRAFT MINUTES
OF THE
BOARD OF GOVERNORS

Page 2

OPEN SESSION OF MEETING ON FEBRUARY 3, 2024

by giving back to the University and the community through his service on the Truman State University Board of Governors, Alumni Board, and Foundation Board, and his leadership of community health centers;

NOW, THEREFORE, BE IT RESOLVED that the Truman State University Board of Governors hereby expresses immense gratitude to the Honorable K. Brooks, Miller, Jr. for his distinguished and commendable service as a member of the Board and

BE IT FURTHER RESOLVED that a copy of this resolution be presented to Governor Miller as a tangible expression of deep appreciation and felicitation.

The motion was seconded by Governor Burkemper and carried by a unanimous vote of 5 to 0. Governor Gingrich declared the motion to be duly adopted.

Minutes for Open Session of Meeting on December 2, 2023

Governor Burkemper moved for the adoption of the following resolution:

BE IT RESOLVED that the minutes for the open session of the meeting on December 2, be approved.

Governor Cozette seconded the motion, which was carried by a unanimous vote of 5 to 0. Governor Gingrich declared it duly adopted.

Missouri Legislative Consultant Report

Gibbons Workman LLC serves as the university's Governmental Relationship Services Consultant. Mike Gibbons, a partner in the firm, shared his perspectives on the 2024 Missouri Legislative Session.

President's Report

Dr. Susan L. Thomas, University President, reported on several items of current interest and shared her selected engagements report. Within her report, President Thomas highlighted a recent trip to Washington D.C., comprised of meetings of the Council of Public Liberal Arts Colleges (COPLAC) and the American Association of Colleges and Universities (AAC&U), a Washington D.C. Alumni Reception, and a session with representatives of Venable LLP, Truman's Federal Governmental Relations Service Consultant. She ended her report with a shout-out to the Physical Plant staff for their tireless work to ensure that Truman's parking lots and over eight miles of sidewalk were as clear as possible following our recent winter storm.

Academic Affairs Report

Dr. Eric Freedman, Executive Vice President for Academic Affairs and Provost, provided an Academic Affairs Report, sharing an overview of Fall 2023 accomplishments.

Student Government Report

Colleen O'Reilly and Mairin Warner, President and Vice President of Student Government, provided the annual Student Government Report, highlighting the organization's many impactful activities and initiatives.

DRAFT MINUTES
OF THE
BOARD OF GOVERNORS

Page 3

OPEN SESSION OF MEETING ON FEBRUARY 3, 2024

Foundation Board Meeting Report

Governors Christofferson, Cozette, and Gingrich attended the Foundation Board Meeting/Retreat on January 20. Governor Cozette provided a brief report of the event.

Academic Affairs and Student Services Committee Report

Governor Christofferson, Chair of the Academic Affairs and Student Services Committee, reported on the meeting earlier in the day.

Finance and Auditing Committee Report

Governor Burkemper, Chair of the Finance and Auditing Committee, provided a report on the committee meeting held earlier in the day.

Financial Report

Governor Burkemper presented the Financial Report, which included a review of education and general revenues and expenditures and auxiliary system revenues and expenditures as of December 31, 2023, and the Truman State University Foundation revenues and expenditures as of December 31, 2023.

Review of Conflict of Interest Policy

Governor Burkemper conducted the annual review of the Board of Governors' Conflict of Interest Policy.

Budget and Capital Projects Committee Report

As an ex officio member of the Budget and Capital Projects Committee, Governor Gingrich reported on the committee meeting earlier in the day.

Construction Projects Report

Governor Gingrich provided an update on construction projects approved by the Board at previous meetings.

Contracts for Construction Projects and Equipment Purchases

Governor Gingrich noted that no construction projects or equipment purchases totaling \$25,000 to \$100,000 had been approved since the last board meeting.

Food Service Contractor

Governor Burkemper moved for the adoption of the following resolution:

WHEREAS, the University sought food service proposals via a competitive procurement process; and

WHEREAS, the current contract with Sodexo ends on May 15, 2024;

NOW, THEREFORE, BE IT RESOLVED that the President of the University is hereby authorized to negotiate a new Sodexo Food Services contract; and

BE IT FURTHER RESOLVED that the President of the University, or her designee, be authorized to sign a contract with Sodexo Food Services for an initial term commencing on May 16, 2024, and extending through May 15, 2029. Such

DRAFT MINUTES
OF THE
BOARD OF GOVERNORS

Page 4

OPEN SESSION OF MEETING ON FEBRUARY 3, 2024

contractual agreement will have renewal options for five (5) additional one (1) year periods, with the last available renewal period commencing on May 16, 2033, and ending on May 15, 2034.

The motion was seconded by Governor Christofferson and carried by a unanimous vote of 5 to 0. Governor Gingrich declared the motion to be duly adopted.

Amendment to Consent Agenda

Governor Burkemper moved that the following item be removed from the Consent Agenda:

ITEM M.2 Board Charges 2024-2025

Governor Christofferson seconded the motion, which was carried by a unanimous vote of 5 to 0. Governor Gingrich declared it duly adopted.

Board Charges 2024-2025

Governor Christofferson moved for the adoption of the following resolution:

BE IT RESOLVED that the following food service charges per semester be approved, effective with the 2024 Fall Semester:

Meal Plans	Per Semester
21 Meals per week, plus \$75 Dining Dollars	\$2,187
18 Meals per week, plus \$125 Dining Dollars	\$2,111
15 Meals per week, plus \$225 Dining Dollars	\$1,988
12 Meals per week, plus \$125 Dining Dollars	\$1,734
150 Meal plan, plus \$275 Dining Dollars	\$1,822
Three meals per week plus \$120 in Dining Dollars	\$ 500
Five meals per week plus \$150 in Dining Dollars	\$ 800

BE IT FURTHER RESOLVED that the president of the university will establish food service charges based on the above fees and charges in accordance with Sections 11.010 and 11.020 of the Code of Policies.

The motion was seconded by Governor Burkemper and carried by a unanimous vote of 5 to 0. Governor Gingrich declared the motion to be duly adopted.

Consent Agenda

Governor Cozette moved for the adoption of the following resolution:

BE IT RESOLVED that the following consent agenda item be approved and attached to the minutes as exhibit:

ITEM M.1 Architectural Services – 2024 Roofing Projects

DRAFT MINUTES
OF THE
BOARD OF GOVERNORS

Page 5

OPEN SESSION OF MEETING ON FEBRUARY 3, 2024

The motion was seconded by Governor Christofferson and carried by a unanimous vote of 5 to 0. Governor Gingrich declared the motion to be duly adopted, and the Secretary designated a copy of the document as Exhibit A.

Agenda Items for Future Meetings

Governor Gingrich reviewed a list of projected agenda items for the regular meetings during the following year.

Dates for Future Meetings

Governor Burkemper moved for the adoption of the following resolution:

BE IT RESOLVED that the next regular meeting of the Board of Governors be scheduled for Saturday, April 6, 2024, on the University campus in Kirksville, Missouri, beginning at 1:00 p.m., with the understanding that the Chair may alter the starting time and/or place for the meeting by giving due notice of such change; and

BE IT FURTHER RESOLVED that other regular meetings of the Board during the next year be tentatively scheduled for the following dates:

Saturday, June 15, 2024; Saturday, August 3, 2024; Friday, October 25, 2024; Saturday, December 7, 2024; and Saturday, February 8, 2024.

Governor Christofferson seconded the motion, which was carried by a unanimous vote of 5 to 0. Governor Gingrich declared it duly adopted.

Agenda Items for Closed Session

Governor Christofferson moved for the adoption of the following resolution:

BE IT RESOLVED that this meeting be continued in closed session, with closed records and closed votes as permitted by law, for consideration of the following items as authorized by Section 610.021, Revised Statutes of Missouri:

- 1. Approval of minutes for the closed session of the last meeting under Subsection 14 of the statute for "Records which are protected from disclosure by law";
- 2. Individual personnel actions under Subsection 3 of the statute for "Hiring, firing, disciplining or promoting of particular employees by a public governmental body when personal information about the employee is discussed or recorded"; and
- 3. Confidential communications with the General Counsel, as defined in Subsection 1 of the statute.

DRAFT MINUTES
OF THE
BOARD OF GOVERNORS

Page 6

OPEN SESSION OF MEETING ON FEBRUARY 3, 2024

The motion was seconded by Governor Burkemper and carried by a unanimous vote of 5 to 0, with Governors Burkemper, Christofferson, Cozette, Dameron, and Gingrich voting Aye. Governor Gingrich declared the motion to be duly adopted.

The closed session of the meeting began shortly after 2:30 p.m.

The open session of the meeting resumed shortly after 3:30 p.m.

With no further business, Governor Christofferson moved that the meeting be adjourned. Governor Cozette seconded the motion, which was carried by a unanimous vote of 5 to 0. Governor Gingrich declared the motion to be duly adopted, and the meeting was adjourned shortly after 3:35 p.m.

	William B. Lovegreen Secretary of the Board of Governors
I hereby certify that the foregoing minutes were approved by the Board of Governors on the 6 th day of April 2024.	

Nancy Gingrich

Chair of the Board of Governors

DRAFT MINUTES
OF THE
BOARD OF GOVERNORS

Page 1

OPEN SESSION OF MEETING ON MARCH 27, 2024

The Board of Governors for Truman State University met on Wednesday, March 27, 2024, on the University campus in Kirksville, Missouri. The meeting was held in the President's Office in McClain Hall 200. The Chair of the Board, Nancy Gingrich, called the open session to order shortly after 2:45 p.m.

Five voting members participated in the meeting: Sarah Burkemper, Philip J. Christofferson, Cheryl J. Cozette, Bill Lovegreen, and Nancy Gingrich. Jennifer Kopp Dameron, the sixth voting member, was absent from the meeting. The seventh voting member position is vacant.

One non-voting member, Mike McClaskey, an out-of-state member, participated in the meeting. Ella Schnake, the student representative, was absent. The second out-of-state member position is vacant.

Call to Order

Governor Gingrich, Chair of the Board, called the meeting to order shortly after 2:45 p.m., welcomed all in attendance, and recorded Governor Dameron's and Schnake's absences as excused.

Agenda Items for Closed Session

Governor Lovegreen moved for the adoption of the following resolution:

BE IT RESOLVED that the meeting be continued in closed session, with closed records and closed votes as permitted by law, for consideration of individual personnel matters as authorized by 610,021 Revised Statutes of Missouri.

Governor Christofferson seconded the motion, which was carried by a unanimous vote of 5 to 0. Governor Gingrich declared the motion duly adopted.

The closed session of the meeting began shortly after 2:55 p.m.

The open session of the meeting resumed shortly after 4:25 p.m.

With no further business, Governor Cozette moved that the meeting be adjourned. Governor Lovegreen seconded the motion, which was carried by a unanimous vote of 5 to 0. Governor Gingrich declared the motion duly adopted, and the meeting adjourned at 4:30 p.m.

William B. Lovegreen Secretary of the Board of Governors

I hereby certify that the foregoing minutes were approved by the Board of Governors on the 6^{th} day of April, 2024.

Nancy Gingrich.
Chair of the Board of Governors

DRAFT MINUTES
OF THE
BOARD OF GOVERNORS

Page 1

OPEN SESSION OF MEETING ON MARCH 28, 2024 (AM)

The Board of Governors for Truman State University met on Thursday, March 28, 2024, on the University campus in Kirksville, Missouri. The meeting was held in the President's Office in McClain Hall 200. The Chair of the Board, Nancy Gingrich, called the open session to order shortly after 9:15 a.m.

Six voting members participated in the meeting: Sarah Burkemper, Philip J. Christofferson, Cheryl J. Cozette, Jennifer Kopp Dameron, Bill Lovegreen, and Nancy Gingrich. The seventh voting member position is vacant.

Two non-voting members participated in the meeting: Ella Schnake, the student representative, and Mike McClaskey, an out-of-state member. The second out-of-state member position is vacant.

Call to Order

Governor Gingrich, Chair of the Board, called the meeting to order shortly after 9:15 a.m. and welcomed all in attendance.

Agenda Items for Closed Session

Governor Burkemper moved for the adoption of the following resolution:

BE IT RESOLVED that the meeting be continued in closed session, with closed records and closed votes as permitted by law, for consideration of individual personnel matters as authorized by 610,021 Revised Statutes of Missouri.

Governor Dameron seconded the motion, which was carried by a unanimous vote of 6 to 0. Governor Gingrich declared the motion duly adopted.

The closed session of the meeting began shortly after 9:25 a.m.

The open session of the meeting resumed shortly after 10:55 a.m.

With no further business, Governor Christofferson moved that the meeting be adjourned. Governor Cozette seconded the motion, which was carried by a unanimous vote of 6 to 0. Governor Gingrich declared the motion duly adopted, and the meeting adjourned at 11:00 a.m.

William B. Lovegreen
Secretary of the Board of Governors

I hereby certify that the foregoing minutes were approved by the Board of Governors on the 6th day of April, 2024.

Nancy Gingrich.
Chair of the Board of Governors

DRAFT MINUTES
OF THE
BOARD OF GOVERNORS

Page 1

OPEN SESSION OF MEETING ON MARCH 28, 2024 (PM)

The Board of Governors for Truman State University met on Thursday, March 28, 2024, on the University campus in Kirksville, Missouri. The meeting was held in the President's Office in McClain Hall 200. The Chair of the Board, Nancy Gingrich, called the open session to order shortly after 2:45 p.m.

Five voting members participated in the meeting: Sarah Burkemper, Philip J. Christofferson, Cheryl J. Cozette, Bill Lovegreen, and Nancy Gingrich. Jennifer Kopp Dameron, the sixth voting member, was absent from the meeting. The seventh voting member position is vacant.

One non-voting member, Mike McClaskey, an out-of-state member, participated in the meeting. Ella Schnake, the student representative, was absent. The second out-of-state member position is vacant.

Call to Order

Governor Gingrich, Chair of the Board, called the meeting to order shortly after 2:45 p.m., welcomed all in attendance, and recorded Governor Dameron's and Schnake's absences as excused.

Agenda Items for Closed Session

Governor Burkemper moved for the adoption of the following resolution:

BE IT RESOLVED that the meeting be continued in closed session, with closed records and closed votes as permitted by law, for consideration of individual personnel matters as authorized by 610,021 Revised Statutes of Missouri.

Governor Lovegreen seconded the motion, which was carried by a unanimous vote of 6 to 0. Governor Gingrich declared the motion duly adopted.

The closed session of the meeting began shortly after 2:55 p.m.

The open session of the meeting resumed shortly after 4:25 p.m.

With no further business, Governor Christofferson moved that the meeting be adjourned. Governor Cozette seconded the motion, which was carried by a unanimous vote of 6 to 0. Governor Gingrich declared the motion duly adopted, and the meeting adjourned at 4:30 p.m.

William B. Lovegreen Secretary of the Board of Governors

I hereby certify that the foregoing minutes were approved by the Board of Governors on the 6th day of April, 2024.

Nancy Gingrich.
Chair of the Board of Governors

ITEM C President's Report

DESCRIPTION AND BACKGROUND

Dr. Sue Thomas, University President, will report on items of current interest.

RECOMMENDED ACTION

ITEM D

Advancement, Foundation Board, and Alumni Board Report

DESCRIPTION AND BACKGROUND

Dr. Ernie Hughes, Vice President for University Advancement; Calaneet Balas, President of the Foundation Board of Directors; and Lori Hart, President of the Alumni Board of Directors, will share updates from Advancement and the respective boards.

RECOMMENDED ACTION

ITEM E Faculty Senate Report

DESCRIPTION AND BACKGROUND

Dr. Kathryn Brammall, Faculty Senate President and Professor of History, will provide the annual Faculty Senate Report.

RECOMMENDED ACTION

ITEM F

Academic Affairs and Student Services Committee Report

DESCRIPTION AND BACKGROUND

Governor Philip Christofferson, Chair of the Academic Affairs and Student Services Committee, will report on the meeting held on April 4.

RECOMMENDED ACTION

ITEM G

Finance and Auditing Committee Report

DESCRIPTION AND BACKGROUND

Governor Sarah Burkemper, Chair of the Finance and Auditing Committee, will report on the meeting held on April 3.

RECOMMENDED ACTION

ITEM G.1 Financial Report

DESCRIPTION AND BACKGROUND

The Financial Report includes a review as of February 29, 2024, of education and general revenues and expenditures and auxiliary system revenues and expenditures, and a review as of February 29, 2024, of the Truman State University Foundation revenues and expenditures.

RECOMMENDED ACTION

This is a discussion item only.

ATTACHMENT

Truman State University Financial Report (February 29, 2024, compared to February 28, 2023)

Truman State University Financial Report

February 29, 2024 compared to February 28, 2023

Education & General (*Pages A1-A3*)

Revenue increased by \$1M (1.5%) to \$68.9M. The distribution by source over the last three fiscal years is outlined in Figure 1. Overall revenues were 78% of the annual budget.

Despite a 7% rate increase, tuition revenue decreased by \$1M (3.1%) as a result of 324 and 224 fewer students enrolled for the fall and spring terms, respectively.

State of Missouri revenue of \$31.5M was \$1.6M (5.3%) ahead of prior year. While the normal appropriation increased 7%, last year's Missouri State Employees' Retirement System (MOSERS) appropriation was not repeated.

Other revenue grew \$902,519 to \$2.5M due to

Figure 1: Education & General Revenues \$75,000,000 \$50,000,000 \$25,000,000 \$-FY 22 FY 23 FY 24 \$870,874 □Other \$1,595,345 \$2,497,864 ■State Support \$27,937,136 \$29,919,274 \$31,506,944

\$38.149.304

\$34,853,744

\$36,313,462

improved investment performance associated with the University's fixed income portfolio. Course and other fees fell by \$459,385 (12.4%) to \$3.2M. Fee variances, other than tuition, are outlined in Figure 2.

■ Fee Income

Study Abroad Joseph Baldwin Academy Student Activity Student Health Clinic Professional Develop **Graduation Fees** Athletic Academic Outreach Orientation Other Fees Course Fees \$(350,000) \$(250,000) \$(150,000) \$(50,000) \$50,000

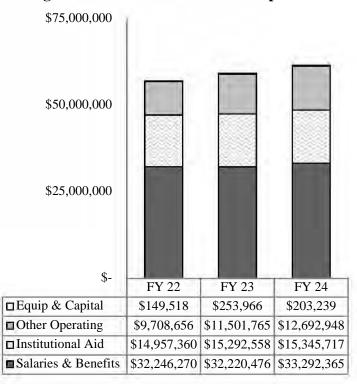
Figure 2: Local Fee Revenue Variances (FY 23 to FY 24)

Education and general expenses grew by \$2.3M (3.8%) to \$61.5M. Expenses were 66% of the annual budget. Spending over the last three fiscal years is outlined in Figure 3, and notable variances included:

- Compensation increased by \$1.1M (3.3%). A December retention incentive (\$200,500) paid to 401 employees coupled with 3% average salary increases effective in January of 2023 and 2024 resulted in higher salaries and wages. Associated benefit costs grew due to higher wages, a 1% MOSERS pension rate increase and higher health insurance premiums. These variances were partially offset by fewer student employees.
- Other expenses grew \$694,765 (43%) due to higher insurance premiums (\$388,713), lower auxiliary reimbursements (\$240,862) and higher banquet and meal costs (\$51,123).

- Office contracts grew \$208,060 (12.3%) based on the purchase of a new faculty management information system, various investments in improved network security, and higher overall software renewal costs.
- Utilities increased \$120,564 (6.5%) due to higher rates for electricity.
- Travel grew \$112,951 (11.4%) due to study abroad trips (\$56,371), student recruitment (\$34,784) and conference travel (\$31,751).
- Institutional aid grew \$53,159 (0.4%) due to an increases in merit based scholarships on a per student basis.
- Equipment and capital expense decreased by \$50,727 (20%) based on an unrepeated purchase of technology firewall equipment (\$69,094) from the prior fiscal year and due to reduced automotive capital lease costs (\$28,820).

Figure 3: Education & General Expenses



Auxiliary Systems (*Pages B1-B3*)

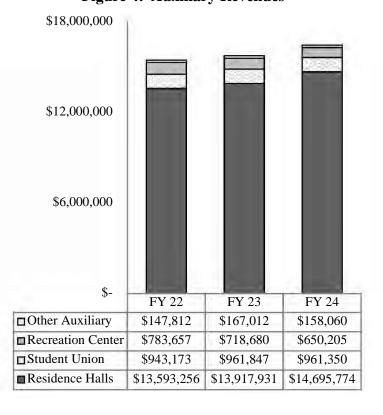
Revenue grew by \$699,919 (4.4%) to \$16.5M due to a \$777,843 (5.6%) increase in residence life income. Despite year-over-year reductions of 44 and 47 student residents for the fall and spring terms, respectively, several factors including a 5.7% increase in room and board prices, improved investment returns, and a larger Joseph Baldwin Academy yielded higher revenue.

Student Union and Recreation Center revenues fell by \$497 (0.1%) and \$68,475 (9.5%), respectively, as a result of lower enrollment. Other auxiliary revenue also decreased by \$8,952 (5.4%) due to a reduction in printing income. The revenue distribution for the last three fiscal years is outlined in Figure 4, and revenues were 101% of the annual budget.

Auxiliary expenses fell \$282,178 (2.7%) to \$10.2M. Expenses were 60% of the annual budget. Expenses were allocated across auxiliary units as illustrated in Figure 5 and included in the following variances:

- Reimbursements to the educational and general fund were decreased by \$240,862 (59.4%) to reflect a smaller auxiliary operation.
- Overall meal costs grew \$215,381 (6%) due to increased food costs and a larger summer camp population.

Figure 4: Auxiliary Revenues



- Compensation fell by \$202,420 (8.3%) due to a Residence Life management vacancy and as a result of
 certain facilities' positions being reallocated to other areas within the University to reflect a smaller
 auxiliary operation.
- Financing costs decreased by \$179,099 (34.4%) due to the retirement of the 2015 revenue bond series at the conclusion of last fiscal year.
- Other expenses increased \$156,843 (35.1%) due to higher insurance premiums (\$189,755).
- Institutional aid grew \$43,677 (4.4%) as an increase in merit-based scholarships on a per student basis resulted in a larger proportion of funding available for housing related costs.

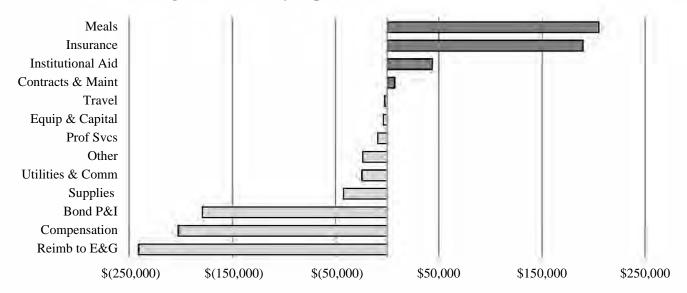


Figure 5: Auxiliary Expense Variances (FY 23 to FY 24)

Truman State University Foundation (*Pages C1-C3*)

Statement of Net Position (Page C-1)

Net position increased by \$6.5M (9.5%) to \$74.8M. Current assets fell by \$881,833 (11.7%) to \$6.7M. Corresponding cash and short-term investments balances decreased by \$806,449 following a \$970,269 capital transfer for the Greenwood Center. Real estate assets held for sale and the current portion of loans receivable also fell by \$47,000 and \$38,216, respectively. Non-current assets increased by \$7.3M (11.9%) to \$68.7M as a result of an increase in overall investment value. The long-term portion of loans receivable decreased \$78,797 due to fewer outstanding student loans. Current liabilities decreased by \$27,445 (10%) to \$245,667 based on a corresponding reduction in deferred investment revenue and the current portion of annuities payable. Long-term annuities payable also decreased by \$35,837 (9.7%) to \$331,772.

Statement of Revenues, Expenditures and Changes in Net Position (Page C-2)

Overall giving decreased \$475,800 (26.3%) to \$1.3M as two significant prior year donations totaling \$548,000 were not repeated in the current fiscal year. Overall investment revenue increased \$3.5M as a result of strong equity performance and stable fixed income returns. Net expenses and transfers to the University increased \$699,189 (22.6%) to \$3.8M. The variance was caused by the aforementioned \$970,269 capital transfer for the Greenwood Center. Other noteworthy expense variances included a \$179,744 reduction in student scholarships and a \$105,790 increase in government relations consulting fees.

Investments Schedule (Page C-3)

Investments (including endowed, short-term, long-term, and annuities) increased by \$6.6M (9.8%) to \$74.7M. Year-over-year changes, predominantly unrealized, were concentrated in equity funds and private limited partnership investments. The Foundation also holds beneficial interests in three trusts, and their combined value increased by \$333,577 (8.5%) to \$4.2M.

Truman State University Budget to Actual For the period ending February 29

Education & General	FY24 Budget	FY24 To Date	Percent of Budget This Year	Percent of Budget Last Year
Revenues				
State Sourced Income	\$ 48,722,074	\$ 31,506,944	64.7%	
Local Income	39,713,850	37,351,608	94.1%	
Total Budgeted Revenues	88,435,924	68,858,552	77.9%	79.1%
Rollover from prior year	5,511,680			
Total Resources to Spend	\$ 93,947,604			
Expenses				
Faculty/Staff Salaries	35,421,202	22,390,428	63.2%	
Student Employment	3,509,682	1,631,646	46.5%	
Fringe Benefits	15,208,028	9,270,291	61.0%	
Total Salaries & Fringe Benefits	54,138,912	33,292,365	61.5%	60.2%
Equipment & Capitalized Expense	1,181,841	203,239	17.2%	23.0%
Operations				
Other Expense	18,226,851	10,710,152	58.8%	
Institutional Aid	17,300,000	15,345,717	88.7%	
Utilities	3,100,000	1,982,796	64.0%	
Total Operations	38,626,851	28,038,665	72.6%	71.0%
Total Education & General Expense	\$ 93,947,604	\$ 61,534,269	65.5%	64.2%

Truman State University Operating Receipts by Fund For the period ending February 29

Education & General	FY22 Receipts	FY23 Receipts	FY24 Receipts	Change FY23 to FY24	% Change FY23 to FY24
State Appropriation					
State Appropriation	\$ 27,937,136	\$ 29,445,744	\$ 31,506,944	\$ 2,061,200	7.0%
MOSERS Appropriation	-	473,530	-	(473,530)	-100.0%
Total State Sourced Income	27,937,136	29,919,274	31,506,944	1,587,670	5.3%
Enrollment Fees					
Enrollment Fees	34,325,496	32,606,900	31,606,567	(1,000,333)	-3.1%
Course Fees	1,809,043	1,778,952	1,455,787	(323,165)	-18.2%
Other Fees	1,081,309	1,106,196	966,553	(139,643)	-12.6%
Student Activity Fees	286,169	251,820	267,940	16,120	6.4%
Athletic Fees	395,186	347,752	332,990	(14,762)	-4.2%
Health Clinic Fees	252,101	221,842	223,907	2,065	0.9%
Total Student Fees	38,149,304	36,313,462	34,853,744	(1,459,718)	-4.0%
Other Operating & Non-Operating	870,874	1,595,345	2,497,864	902,519	56.6%
Total Education & General	\$ 66,957,314	\$ 67,828,081	\$ 68,858,552	\$ 1,030,471	1.5%

Truman State University Operating Expense by Fund For the period ending February 29

	FY22 Expense	FY23 Expense	FY24 Expense	Change FY23 to FY24	% Change FY23 to FY24
Education & General					
Salaries & Fringe Benefits					
Faculty & Staff Salaries	\$21,865,340	\$21,865,940	\$ 22,390,428	\$ 524,488	2.40%
Student Employment	1,767,802	1,682,059	1,631,646	(50,413)	-3.00%
Fringe Benefits	8,613,128	8,672,477	9,270,291	597,814	6.89%
Total Salary & Fringe Benefits	32,246,270	32,220,476	33,292,365	1,071,889	3.33%
Equipment & Capital Expenses	149,518	253,966	203,239	(50,727)	-19.97%
Operations					
Institutional Aid	14,957,360	15,292,558	15,345,717	53,159	0.35%
Travel	549,292	989,534	1,102,485	112,951	11.41%
Utilities	1,516,077	1,862,232	1,982,796	120,564	6.47%
Professional Services	2,115,499	2,077,148	2,088,321	11,173	0.54%
Supplies	1,057,881	1,030,030	1,027,088	(2,942)	-0.29%
Office Contracts	1,237,422	1,692,623	1,900,683	208,060	12.29%
Library Acquisitions	881,849	872,950	916,553	43,603	4.99%
Communications	419,865	466,730	482,629	15,899	3.41%
Energy Lease Principal & Interest	630,000	630,000	630,000	-	0.00%
Maintenance & Repair	192,764	265,387	252,497	(12,890)	-4.86%
Other Expense	1,108,007	1,615,131	2,309,896	694,765	43.02%
Total Operations	24,666,016	26,794,323	28,038,665	1,244,342	4.64%
Total Education & General	\$ 57,061,804	\$ 59,268,765	\$ 61,534,269	\$ 2,265,504	3.82%

Truman State University Budget to Actual For the period ending February 29

Auxiliary Systems	FY24 Budget	FY24 To Date	Percent of Budget This Year	Percent of Budget Last Year
Revenues				
Residence Halls	\$ 14,251,000	\$ 14,695,774		
Student Union	1,076,000	961,350		
Recreation Center	729,000	650,205		
Other Auxiliary	264,000	158,060		
Total Budgeted Revenues	16,320,000	16,465,389	100.9%	91.7%
Rollover from prior year	489,705			
Total Resources to Spend	\$ 16,809,705			
Expenses				
Salaries	1,641,575	836,570		
Student Salaries	444,321	426,323		
Fringe Benefits	1,016,407	984,004		
Total Salaries & Fringe Benefits	3,102,303	2,246,897	72.4%	77.6%
Equipment /Capitalized Expense	-	50,254	0.0%	308.4%
Operations				
Bond Principal & Interest	2,752,832	341,416	12.4%	
Meals-Contract Food Service	5,490,000	3,812,640	69.4%	
Other Expense	2,567,220	1,533,737	59.7%	
Institutional Aid	820,350	1,035,638	126.2%	
Utilities	2,077,000	1,137,144	54.7%	
Total Operations	13,707,402	7,860,575	57.3%	52.6%
Total Auxiliary Expense	\$ 16,809,705	\$ 10,157,726	60.4%	57.2%

Truman State University Operating Receipts by Fund For the period ending February 29

	FY22 Receipts	FY23 Receipts	FY24 Receipts	Change 23 to FY24	% Change FY23 to FY24
Auxiliary		<u> </u>			
Residence Halls	\$ 13,593,256	\$ 13,917,931	\$ 14,695,774	\$ 777,843	5.6%
Student Union	943,173	961,847	961,350	(497)	-0.1%
Recreation Center	783,657	718,680	650,205	(68,475)	-9.5%
Other Auxiliary	147,812	167,012	158,060	(8,952)	-5.4%
Total Auxiliary	\$ 15,467,898	\$ 15,765,470	\$ 16,465,389	\$ 699,919	4.4%

Truman State University Operating Expense by Fund For the period ending February 29

	FY22 Expense	FY23 Expense	FY24 Expense	Change FY23 to FY24	% Change FY23 to FY24
Auxiliary	<u> </u>	<u> </u>	<u> </u>		
Salaries & Fringe Benefits					
Administrative & Staff Salaries	\$ 995,446	\$ 982,660	\$ 836,570	\$ (146,090)	-14.9%
Student Wages	459,392	450,913	426,323	(24,590)	-5.5%
Fringe Benefits	1,025,812	1,015,744	984,004	(31,740)	-3.1%
Total Salary & Fringe Benefits	2,480,650	2,449,317	2,246,897	(202,420)	-8.3%
Equipment & Capital Expenses	72,482	53,964	50,254	(3,710)	-6.9%
Operations					
Institutional Aid	1,014,422	991,961	1,035,638	43,677	4.4%
Supplies	190,485	210,505	168,228	(42,277)	-20.1%
Office Contracts	130,995	166,202	163,920	(2,282)	-1.4%
Communications	32,359	29,786	30,279	493	1.7%
Meals-Contract Food Service	3,755,486	3,597,259	3,812,640	215,381	6.0%
Meals-Other	209,561	273,183	263,044	(10,139)	-3.7%
Utilities	1,094,522	1,162,044	1,137,144	(24,900)	-2.1%
Professional Services	103,311	36,344	27,212	(9,132)	-25.1%
Reimbursement to E & G	744,000	405,159	164,297	(240,862)	-59.4%
Bond Principal & Interest	552,636	520,515	341,416	(179,099)	-34.4%
Maintenance & Repair	42,595	97,072	113,322	16,250	16.7%
Other Expense	374,790	446,592	603,435	156,843	35.1%
Total Operations	8,245,162	7,936,622	7,860,575	(76,047)	-1.0%
Total Auxiliary	\$ 10,798,294	\$ 10,439,904	\$ 10,157,726	\$ (282,178)	-2.7%

Truman State University Foundation Statement of Net Position February 28, 2023 Compared to February 29, 2024

	28-Feb-23 FY23	29-Feb-24 FY24	Change FY23 to FY24	
Cash	\$ 288,941	\$ 241,108	\$ (47,834)	
Short Term Investments	7,012,344	6,253,729	(758,615)	
Prepaid Expenses	85	4,599	4,514	
Interest Receivable	73,104	78,421	5,317	
Assets Held for Sale	47,000	-	(47,000)	
Loans Receivable, net of allowance	136,434	98,218	(38,216)	
Current Assets	7,557,908	6,676,074	(881,833)	
Investments	61,007,369	68,401,747	7,394,377	
Loans Receivable, net of allowance	264,842	186,045	(78,797)	
Cash Value of Life Insurance	143,039	156,783	13,744	
Non-Current Assets	61,415,251	68,744,574	7,329,324	
Total Assets	\$ 68,973,159	\$ 75,420,648	\$ 6,447,490	
Accounts Payable	142,170	156,436	14,265	
Deferred Revenue	34,592	-	(34,592)	
Refundable Advance	16,890	17,242	352	
Annuities & Trusts Payable	79,459	71,989	(7,470)	
Current Liabilities	273,111	245,667	(27,445)	
Annuities & Trusts Payable	367,609	331,772	(35,837)	
Non-Current Liabilities	367,609	331,772	(35,837)	
Total Liabilities	640,720	577,438	(63,282)	
Net Position	\$ 68,332,439	\$ 74,843,210	\$ 6,510,772	

Truman State University Foundation Statement of Revenues, Expenses & Changes in Net Position February 28, 2023 Compared to February 29, 2024

	28-Feb-23	29-Feb-24	Change
	FY23	FY24	FY23 to FY24
Interest on Student Loan Receivable	\$ 10,521	\$ 9,142	\$ (1,379)
Total Operating Revenues	10,521	9,142	(1,379)
Scholarships	1,310,084	1,130,340	(179,744)
Supplies & Other Services	699,604	682,110	(17,494)
Travel Expense	128,190	101,902	(26,288)
Other Expense	123,589	126,937	3,348
Total Operating Expenses	2,261,467	2,041,289	(220,178)
Operating Gain (Loss)	(2,250,946)	(2,032,147)	218,799
Contributions	1,023,240	652,791	(370,449)
Interest & Other Distributions	481,880	1,463,434	981,554
Realized Gain (Loss)	(1,529,962)	857,087	2,387,049
Unrealized Gain (Loss)	3,282,429	3,451,648	169,219
Other Non-Operating Income	46,629	29,683	(16,946)
Other Non-Operating Expense	(196,821)	(189,586)	7,235
Other Income-Foundation Grant Income	-	80,000	80,000
Net Non-Operating Revenues (Expenses)	3,107,394	6,345,057	3,237,663
Income before other Revenues, Expenses, Gains, Losses & Transfers	856,448	4,312,909	3,456,461
Additions to Permanent Endowments	786,933	681,582	(105,351)
Transfers to Education & General for Admin	(79,333)	(79,333)	-
Transfers to Education & General	(482,149)	(490,319)	(8,170)
Transfer to Auxiliary - Other	(17,898)	(23,000)	(5,101)
Transfer to Capital Fund - Plant	(56,939)	(970,269)	(913,330)
Increase (Decrease) in Net Assets	1,007,062	3,431,571	2,424,508
Net Position, Beginning of Year	67,325,376	71,411,640	4,086,263
Net Position Ending Balance	\$ 68,332,439	\$ 74,843,210	\$ 6,510,772

Truman State University Foundation Investments Schedule February 28, 2023 Compared to February 29, 2024

	28-Feb-23	29-Feb-24	
	FY23	FY24	Change
Endowment Pool	\$ 59,132,264	\$ 66,419,372	\$ 7,287,108
Short-Term Pool	7,012,344	6,253,729	(758,615)
Annuities Payable - CGA	909,287	913,298	4,011
Long Trust	712,262	781,750	69,488
Student Investment Fund	164,217	193,037	28,821
Fitzpatrick - CA CGA	61,934	64,938	3,004
Annuities Payable - FL CGA	27,405	29,352	1,946
Total Investments	\$ 68,019,713	\$ 74,655,475	\$ 6,635,762
Lyle Ingraham Trust	\$ 3,344,857	\$ 3,634,442	\$ 289,585
Cozean Trust	338,905	363,228	24,323
Ludlow Trust	231,688	251,357	19,669
Beneficial Interest in Trusts	\$ 3,915,450	\$ 4,249,027	\$ 333,577

ITEM H

Budget and Capital Projects Committee Report

DESCRIPTION AND BACKGROUND

Governor Bill Lovegreen, Chair of the Budget and Capital Projects Committee, will provide a report on the committee meeting held on April 2.

RECOMMENDED ACTION

ITEM H.1 Construction Projects Report

DESCRIPTION AND BACKGROUND

The Construction Projects Report provides an update on previously approved construction projects.

RECOMMENDED ACTION

This is a discussion item only.

ATTACHMENT

Construction Projects Report

Construction Projects Report

Project Name	Budget	Approval <u>Date</u>	Expenditure to Date	Completion Status	Final Project Cost
Greenwood Interprofessional Autism Center Project	\$5,610,000	4-9-22	\$5,088,875	91%	
Greenwood Interprofessional Autism Center Phase 2 Project	\$3,420,000	12-3-22	\$1,668,565	84%	
Kirk Selective Demolition and Abatement Project	\$350,000	1-10-23	\$313,840	90%	
2023 Roof Replacement Project	\$1,020,000	2-4-23	\$982,649	98%	
2023 Masonry and Exterior Repairs Project	\$750,000	4-1-23	\$512,720	69%	
Kirk Building Renovation Project	\$19,210,000	8-5-23	\$2,221,025	13%	

ITEM H.2

Contracts for Construction Projects and Equipment Purchases Report

DESCRIPTION AND BACKGROUND

The Contracts for Construction Projects and Equipment Purchases Report details construction projects and equipment purchases totaling \$25,000 to \$100,000, which have been approved since the last board meeting.

RECOMMENDED ACTION

This is a discussion item only.

ATTACHMENT

Contracts for Construction Projects/Equipment Purchases

Contracts for Construction Projects

approved.	neeting, the following construc	ction projects totaling \$25,000 to \$100,000 have	been
Project Name		Cost	
None to repor	t		
	Equipme	ent Purchases	
Since the last board n been approved.	neeting, the following single it	tems of equipment totaling \$25,000 to \$100,000	have
Description		Cost	
None to repor	t		

ITEM I Consent Agenda

DESCRIPTION AND BACKGROUND

Three items that require Board approval have been placed on the Consent Agenda. Items may be removed from the consent agenda at the request of any one member.

RECOMMENDED ACTION

BE IT RESOLVED that the following consent agenda items be approved and attached to the minutes as exhibits:

	ITEM I.1	Treasurers for l	Fiscal Year 2025	
	ITEM I.2	2024 Summer	Roof Replacement Project	
	ITEM I.3	2024 Summer	Paving Project	
Moved by				
Seconded by				
_			Aye	Nay
Vote:	Burkemper			-
	Christofferson	1		
	Cozette			
	Dameron			
	Gingrich			
	Lovegreen			
	C			

ATTACHMENTS

ITEM I.1	Treasurers for Fiscal Year 2025
ITEM I.2	2024 Summer Roof Replacement Project
ITEM I.3	2024 Summer Paving Project

ITEM I.1

Treasurers for Fiscal Year 2025

DESCRIPTION AND BACKGROUND

University treasurers are appointed on an annual basis. These individuals are responsible for administering institutional funds.

RECOMMENDED ACTION

BE IT RESOLVED that the following persons be appointed treasurers for Fiscal Year 2024:

	Michael A. Garzanelli David R. Rector Cheryl Cragg	Treasurer Deputy Treasurer Assistant Treasurer	
Moved by Seconded by			
		Aye	Nay
Vote:	Burkemper		
	Christofferson		
	Cozette		
	Dameron		
	Gingrich		
	Lovegreen		

ITEM I.2 2024 Summer Roof Replacement Project

DESCRIPTION AND BACKGROUND

Several major buildings, including Magruder Hall, Pickler Memorial Library, and Ophelia Parrish, need roofing replacements. The roofs are 20 years old and have deteriorated. Each of these buildings has sections of roofing which vary in age due to renovations and additions. This project would address these issues and work would occur starting in June 2024.

Bid specifications were developed by Building Resource Studio, LLP, of Saint Louis, and the project was advertised in several general circulation newspapers as well as communicated via email to reach interested contractors.

Four contractors attended a pre-bid conference on March 5. Bids for the project opened on March 12. Three general contractors submitted proposals, and the low bids were from Watkins Roofing, Columbia, Missouri, for work at Magruder Hall and from Missouri Building Services, Jefferson City, Missouri, for work at Ophelia Parrish, Pickler Memorial Library, and McClain Hall. The total project budget includes architectural design fees, advertising, general contractor costs, and contingency.

RECOMMENDED ACTION

BE IT RESOLVED that the description and budgeted amount for the following construction project be approved:

Project Name	Project Budget
2024 Summer Roof Replacement Project	\$1,170,000

BE IT FURTHER RESOLVED that the President of the University, or her designee, be authorized to accept the lowest and best bid for the project; and

BE IT FURTHER RESOLVED that a copy of the project description, as reviewed at the meeting, be attached to the minutes as an exhibit.

Moved by Seconded by			
		Aye	Nay
Vote:	Burkemper	-	•
	Christofferson		
	Cozette		
	Dameron		
	Gingrich		
	Lovegreen		
	\mathcal{E}		

ITEM I.3 2024 Summer Paving Project

DESCRIPTION AND BACKGROUND

Each summer, routine maintenance is performed on campus parking lots. An asphalt overlay will be utilized on a large portion of the parking lot at the corner of Patterson Street and Franklin Street near General Services.

An RFP was developed, and competitive bids were sought. Proposals were received from four firms, and the best bid was from W.L. Miller Company of Kirksville, Missouri. If approved, this work will be completed in early summer. Funds for the project are available in the Parking Repairs/Replacement Fund.

RECOMMENDED ACTION

BE IT RESOLVED that the description and budgeted amount for the following construction project be approved:

Project Name	Project Budget
2024 Summer Paving Project	\$140,000

BE IT FURTHER RESOLVED that the President of the University, or her designee, be authorized to accept the lowest and best bid for the project; and

BE IT FURTHER RESOLVED that a copy of the project description, as reviewed at the meeting, be attached to the minutes as an exhibit.

Moved by Seconded by			Nev
Vata	Dandraman	Aye	Nay
Vote:	Burkemper		
	Christofferson		
	Cozette		
	Dameron		
	Gingrich		
	Lovegreen		

ITEM J Investment Management Services

DESCRIPTION AND BACKGROUND

The University submitted a request for proposal for investment management services to ensure quality performance and competitive pricing. The selection committee reviewed thirteen proposals. Each respondent was scored on the following criteria:

- the ability to provide effective and objective investment management services, in addition to comprehensive reporting, for the University's fixed-income portfolio;
- demonstrated qualifications for providing services to higher education institutions and/or public entities; and
- a cost-effective fee structure.

In addition, respondents were subject to an evaluation of references and other publicly available information (including pending litigation and regulatory complaints).

Based on the aforementioned evaluation, the selection committee unanimously recommended that Truman continue its relationship with PFM Asset Management, LLC. PFM Asset Management displays significant experience as the Missouri Securities Investment Program administrator, in addition to its position as an administrator of local government investment pools in seventeen other states. PFM Asset Management's references were excellent, and its references included other Missouri public institutions similar to Truman. PFM Asset Management's advisory fees were among the lowest of the responding firms. Finally, PFM Asset Management's allocation strategy was comprehensive, but the selection committee appreciated that "safety" was the cornerstone of its investment strategy.

RECOMMENDED ACTION

BE IT RESOLVED that the proposal from PFM Asset Management LLC to provide investment management services for the University, with the fees and work for such services to be within the guidelines of the proposal, be approved; and

BE IT FURTHER RESOLVED that the University President or her designee be authorized to execute a contract with the firm.

Moved by Seconded by		 Nay
Vote:	Burkemper Christofferson Cozette Dameron Gingrich Lovegreen	- Ivay

ATTACHMENT

Proposal from PFM Asset Management LLC



pfm asset management

February 29, 2024

Truman State University

Proposal for Investment Management Services
Project SP24-15

NOT FDIC INSURED : NO BANK GUARANTEE : MAY LOSE VALUE

February 29, 2024

Truman State University

Proposal for Investment Management Services
Project SP24-15

Table of Contents

Co	over Letter	1
I.	Technical Proposal	2
	Exhibit B: Investment Firm Prepared Description of Services	2
	Exhibit C: Investment Firm Prepared Qualifications	8
	Exhibit D: Investment Firm Prepared Pricing Schedule	. 12
II.	Appendices	
	A. Part V: Truman State University Proposal Certification	
	B. PFMAM Form ADV, Parts 1, 2A and 2B	
	C. PFMAM Proposal Exceptions	



About PFM Asset Management

PFM Asset Management LLC ("PFMAM") is an investment adviser registered with the U.S. Securities and Exchange Commission ("SEC") and a subsidiary of U.S. Bancorp Asset Management, Inc. ("USBAM"). USBAM is a subsidiary of U.S. Bank National Association ("U.S. Bank"). U.S. Bank is a separate entity and subsidiary of U.S. Bancorp. U.S. Bank is not responsible for and does not guarantee the products, services or performance of PFMAM.

For more information regarding PFMAM's services or entities, please visit www.pfmam.com

NOT FDIC INSURED: NO BANK GUARANTEE: MAY LOSE VALUE

Confidential and Proprietary Information Disclaimer

This proposal includes data that shall not be disclosed outside Truman State University ("Truman") and shall not be duplicated, used, or disclosed-in whole or in part for any purpose other than to evaluate this proposal. If, however, a contract is awarded to this offeror as a result of, or in connection with, the submission of this data, Truman shall have the right to duplicate, use, or disclose the data to the extent provided in the resulting contract. This restriction does not limit Truman's right to use information contained in this data if it is obtained from another source without restriction. The data subject to this restriction are contained on pages clearly marked as " Proprietary Information". This data is submitted with the expectation that it will be treated as confidential proprietary information.

Missouri Securities Investment Program ("MOSIP") Disclaimer

This information is for institutional investor use only, not for further distribution to retail investors, and does not represent an offer to sell or a solicitation of an offer to buy or sell any fund or other security. Investors should consider the investment objectives, risks, charges and expenses before investing in any of the Missouri Securities Investment Program's portfolios. This and other information about the Program's portfolios is available in the Program's current Information Statement, which should be read carefully before investing. A copy of the Information Statement may be obtained by calling 1-877-MY-MOSIP or is available on the Program's website at www.mosip.org. While the MOSIP Liquid Series seeks to maintain a stable net asset value of \$1.00 per share and the MOSIP Term portfolio seeks to achieve a net asset value of \$1.00 per share at the stated maturity, it is possible to lose money investing in the Program. An investment in the Program is not insured or guaranteed by the Federal Deposit Insurance Corporation or any other government agency. Shares of the Program's portfolios are distributed by **PFM Fund Distributors, Inc.**, member Financial Industry Regulatory Authority (FINRA) (www.misra.org) and Securities Investor Protection Corporation (SIPC) (www.misra.org). PFM Fund Distributors, Inc. is an affiliate of PFM Asset Management LLC.

pfm asset management

Laura Thrasher, Purchasing Buyer Truman State University McClain Hall 106 100 E. Normal Ave Kirksville, MO 63501

RE: Request for Proposals ("RFP") for Project SP24-15 Investment Management Services

Dear Ms. Thrasher:

PFM Asset Management LLC ("PFMAM") is pleased to submit our response to Truman State University's ("Truman's") RFP for Project SP24-15 Investment Management Services. For more than 40 years, PFMAM has helped public entities develop and implement robust investment programs. Additionally, we have served Truman as an investment advisor since 2012. Collaborating with Truman, we will continue to seek to provide an investment solution designed to meet your safety requirements, liquidity needs, and investment objectives. This response highlights the value PFMAM offers Truman through our extensive expertise and quality of services.

PFMAM has been managing fixed income portfolios in Missouri since 1991. We have built a strong reputation among public sector investors, based on our objective advice, in-depth knowledge and continual research of the fixed income market, along with dedicated resources that enable us to implement customized investment programs. Today, we manage or advise on \$229.8 billion in total assets, including \$176.3 billion in discretionary assets under management ("AUM") and \$53.4 billion in non-discretionary assets under advisement ("AUA").¹ Of that amount, we manage or advise on \$196.4 billion in total fixed income assets, including \$148.7 billion in discretionary AUM and \$47.7 billion in non-discretionary AUA. We are uniquely positioned to continue to assist Truman through our:

- Strong Performance, Full Cost Recovery. Since inception, PFMAM has delivered an average annual return of 1.33%, which is 0.30% higher than the average return of Truman's benchmark for the same period. This differential equates to approximately \$2.198 million of additional incremental investment earnings over and above the benchmark.²
- ► Extensive Missouri Experience. Since 1991, PFMAM has served as the investment advisor for The Missouri Securities Investment Program ("MOSIP"). MOSIP is a Local Government Investment Pool ("LGIP") designed to help Missouri cities and other political sub-divisions meet their cash flow and investment needs. In line with Truman's objectives, MOSIP prioritizes safety and liquidity while also achieving a competitive rate of return. Our firm manages \$3.8 billion in discretionary assets for institutional investors in Missouri, with more than 240 total investors using MOSIP's Liquid Series and Term Series.¹ PFMAM has cultivated deep ties with Missouri clients during our 33 years of operation in the state. Our professionals harbor a wealth of knowledge about, and experience with, Missouri clients, Missouri investments and Missouri state statutes.

³ Please see important MOSIP disclaimer on the back of the Table of Contents.



¹ All stats as of December 31, 2023.

² For the period beginning December 31, 2012 and ending December 31, 2023. Earnings shown are on a market value basis.

pfm asset management

- Knowledge of and Familiarity with Higher Education Institutions. We provide investment advisory and management services to more than 70 higher education institutions nationwide, including several clients in Missouri. For these clients, we manage or advise on more than \$6.5 billion in assets.¹
- ▶ Fixed Income Expertise. We specialize in managing short- and intermediate-term fixed income assets for public agencies, and we have tailored our research capabilities to this narrow area of the market. Accordingly, we focus our research and technical capabilities on those investments suitable for the public sector—government securities, high-grade corporate, asset-backed and municipal securities, federal agency mortgage-backed securities, and money market securities—all with maturities that are generally under 10 years.
- High-Touch Client Service. Using a team approach, PFMAM will provide high-quality client service with the continued objective of exceeding Truman's expectations. Truman's proposed engagement team has worked together on our engagement with Truman and on numerous similar engagements for clients in Missouri, and we understand the need to maintain frequent communication with Truman's staff. By continuing to closely work with Truman, we will continue to understand your specific needs and goals, particularly your risk tolerances and the unique cash flow needs of your accounts.

PFMAM has a long history in the state of Missouri and maintains an office location in St. Charles. As of February 27, 2024, our parent company U.S. Bank has 83 branch locations across the state.⁴ In addition, U.S. Bank employs more than 4,500 people in the state of Missouri, many of whom are Missouri residents. PFMAM and U.S. Bank are committed to maintaining each entity's presence in Missouri, which we believe will include our economic impact, tax revenue obligations. U.S. Bank does not publicly disclose tax revenue obligation information at the state level.

We believe that our extensive knowledge of Missouri public entities, our comprehensive services, and the experience and strength of our team make us well-suited to continue to help meet Truman's goals. We have enjoyed supporting Truman since 2014 and look forward to expanding our relationship. We appreciate your consideration and look forward to discussing our proposal in greater detail. Should you have any questions in the interim, please feel free to contact Director Trish Oppeau at 314.619.1792 or oppeaut@pfmam.com.

Sincerely,

Brian Quinn Managing Director

PFM Asset Management LLC

Trish Oppeau Director

PFM Asset Management LLC

⁴ Information provided through the U.S. Bank branch locator at https://www.usbank.com/locations/search/

1

I. Technical Proposal

Exhibit B: Investment Firm Prepared Description of Services

1. Indicate the firm's role with respect to fiduciary status with respect to primary functions, including asset allocation, investment manager selection, portfolio oversight, trustee services, etc.

PFMAM is an investment advisor registered with the U.S. Securities and Exchange Commission ("SEC") and acts as a fiduciary for our clients, including in the primary functions of asset allocation, investment manager selection, portfolio oversight, trustee services, and more. We pride ourselves on our outstanding record of integrity and ethics and will continue to always act in the best interest of Truman. In accordance with the SEC and its provisions for the Investment Advisers Act of 1940, having a fiduciary duty to Truman means that we will:

- Be loyal to Truman and act in good faith on its behalf.
- Have a reasonable, independent basis for recommendations.
- Seek best execution of Truman's transactions.
- ▶ Be free of conflicts of interest or disclose any conflicts of interest or potential conflicts of interest and proceed only with Truman's informed consent.

Further, we do not provide custodial or safekeeping services to provide proper segregation of duties between investment management and custody.

2. Address the Firm's philosophy toward managing public funds.

PFMAM's original practice was founded in 1978 to provide independent financial advisory services to the public sector. PFMAM began providing investment advisory services in 1980. These services have grown to include timely, market-driven portfolio management, bond proceeds reinvestment, portfolio design and state-of-the-art accounting, as well as related services, such as arbitrage rebate calculation. In 2001, PFM Asset Management LLC was created to house our asset management business and related services. In total, PFMAM has been providing investment advice for more than 40 years.

Headquartered in Harrisburg, Pennsylvania, PFMAM has more than 295 employees located in 24 offices nationwide, including an office in St. Charles, Missouri.⁵

PFMAM manages \$3.8 billion in discretionary assets for institutional investors, including public entities, in the state of Missouri, with more than 240 total investors using MOSIP's Liquid Series and Term Series.⁶ PFMAM has cultivated deep ties with Missouri clients during our more than 30 years of

⁵ As of December 31, 2023.

⁶ Statistical information as of December 31, 2023.



operation in the state. Our professionals harbor a wealth of knowledge about, and experience with, Missouri clients, Missouri investments and Missouri state statutes.

been performance in excess of benchmarks, but with lower volatility and strong upside/downside capture approach is overlaid with a strong sense of risk management that reflects our philosophy. The result has emphasis on downside protection. It blends both a top-down assessment of macro-economic conditions When managing public funds, we follow an active, relative-value-based investment approach with an with a bottom-up analysis of individual sectors, industries, maturities, issuers and securities. Our

emphasis on downside protection. Our goal is to **outperform high-quality benchmarks, but with lower** investment advisors in that our primary focus is on the management of public sector fixed-income funds consistent with the conservative and prudent nature of Truman's objectives and are, in order of priority: with short-to-intermediate investment horizons. We strive to achieve competitive returns for our clients Our core investment philosophy is fundamentally an active, relative-value-based approach, with an volatility over market and interest rate cycles. We believe we distinguish ourselves from other over time while carefully managing risk and preserving principal. Our investment objectives are

- Preserving capital;
- Providing liquidity when needed; and
- Seeking to optimize yield.

The objectives listed above are achieved by putting into practice our key principles:

- We strive to deeply understand the needs of our clients when providing investment advice. We will continue to work closely with Truman to deepen our understanding of its investment program objectives and risk tolerance.
- merits and risks of various investment types, maturities, and issuers in the context of current market We strive to create and manage investment programs that are safe, diversified, and have low volatility. Our investment approach is based on relative value—the detailed analysis of the relative conditions. Every investment decision is thoroughly analyzed and compared against a range investment alternatives.
- other words, our portfolio managers do not hold all securities to maturity. Market opportunities may arise whereby a security could be sold, and another purchased, which enhances the return of the portfolio. This approach is especially important in portfolios managed to a total return benchmark. We incorporate a low-risk, proactive management approach designed to complement and enhancing earnings as markets or the relationships between investment alternatives change. In enhance our relative value approach. Active management can capture opportunities for
- perform ongoing and continuous due diligence on every issuer held in the portfolio. We use various monitoring of holdings. Our primary goal will continue to be to keep Truman's portfolio safe. We monitoring tools as an early warning system to avoid negative surprises and conduct thorough We employ a rigorous and diligent risk management process that includes careful



issuer reviews that encompasses fundamentals such as liquidity, earnings, debt-to-equity ratios, and other factors. Describe the process the firm will use to: 1) adhere to policy statements and objectives; ensure appropriate asset allocation; 3) perform disciplined rebalancing; and 4) execute necessary asset allocation changes.

က

Adherence to Client Investment Policy Statements and Objectives

PFMAM has made substantial investments in our compliance practices—both staffing and technology to help ensure we adhere to clients' investment policies and state regulations.

components of PFMAM's multi-layered compliance oversight and daily practices are described on below. reengaged, we will confirm these guidelines. In addition to the initial setup in Bloomberg AIM, the other Manager system ("Bloomberg AIM"), an automated policy compliance and trade execution system. If Truman's policy and any other written guidelines are coded in the Bloomberg Asset and Investment

- whether caused by PFMAM, the broker counterparty, or the custody bank. There is also separation execution, confirmation, and settlement of client transactions. These procedures include numerous checks and balances and are designed to minimize and catch any trade errors or failed trades. Culture of Compliance. The PFMAM trading desk also follows a detailed protocol on the of duties between trading and accounting/reporting/reconciliation.
- traders to monitor allocations more easily among individual sectors and issuers within the guidelines Bloomberg AIM. Bloomberg AIM helps ensure compliance between a client's investment policy and a pending trade in a real-time environment. Bloomberg AIM also allows our portfolio managers Automated Compliance Monitoring of Trade Activity. All of our trades are entered through set forth by investment policies.
- Post-Trade Review. At the end of each day, Bloomberg AIM is used to conduct a full compliance check on all portfolios. Any exceptions are reported to the Compliance Group for resolution.
- a daily reports—which address portfolio compliance—clients also have access to their portfolios on communication with clients. In addition to a variety of periodic comprehensive performance Transparency. Lastly, PFMAM maintains a culture of transparency in our reporting and basis through a secure online system so that they can review their current holdings and transactions at all times.

Portfolio oversight is an important aspect of our management philosophy and is conducted through both systems and personnel management protocols: Trades can only be initiated by authorized trading personnel. Trades are routed through Bloomberg AIM, a comprehensive compliance system that verifies every trade meets all internal and external client policy guidelines on both a pre-trade and post-trade basis.

- Internal systems are used to control and verify trading access and authority.
- Portfolio managers and traders review daily holdings reports for each portfolio.



- All trading activity is regularly reviewed by the chief investment officer ("CIO").
- Management receives weekly reports that show portfolio allocations and performance, which are used to help ensure consistency with firm-wide strategy guidance
- Monthly and quarterly client reports can be used to affirm compliance with client guidelines
- Investment mandates are monitored through weekly internal portfolio reports that show detailed holdings, sector allocations, and key performance drivers, such as duration.
- PFMAM's internal Compliance Group plays an independent role in implementing and monitoring various policies and control procedures.

Asset Allocation

Truman's staff as needed, which may include in-person meetings and monthly and quarterly reporting. investment strategy for investment funds; provide strategic recommendations on asset types, maturity ranges, and credit categories offering Truman what we believe to be the best value for its investment; As Truman's investment manager, we will continue to work with Truman to formulate an actionable and seek best execution on all trades. We will review Truman's portfolio holdings and provide our observations and recommendations. We will continue to communicate our investment ideas with

of safety, liquidity and return. These opportunities can vary significantly over time, so an optimal portfolio simultaneously meet all of Truman's specific policy requirements while seeking to ensure a high degree a year from now might look different from one today. At all times, however, the portfolio would bear the PFMAM will continue to work closely with Truman to maintain a portfolio and asset allocations that following characteristics:

- strictly adhere to policy constraints on minimum credit ratings. We monitor the credit markets and Safety. PFMAM seeks to ensure the safety of funds by providing investment advice designed to within regulatory requirements, can communicate with Truman's staff on investments issued by issuers that have been included on our list of approved issuers.
- Liquidity. We will continue to work with Truman to understand cash flow and liquidity needs, and make recommendations matched specifically to those identified needs.
- safety and liquidity, and diversifying those investments in ways that are aimed to enhance yield. Our maximize yield safely. This involves selecting investment types that meet Truman's objectives of recommendations to Truman will be designed with the aim to increase yield, lower risk, and/or Yield. PFMAM has developed a broad range of analytical tools and approaches that seek to enhance future earnings.

Rebalancing and Asset Allocation Changes

All of our investment decisions, including rebalancing and asset allocation changes, are made within the constraints of Truman's Investment Policy Statement ("IPS") and the applicable Missouri statutes. We have designed a structure to provide appropriate control and due diligence to the investment process.



Income Investment Committee ("Investment Committee"). Committee decisions are made by consensus, expertise and specialized resources, this helps ensure that Truman's portfolios are managed in a policyimplemented a customized investment strategy that we will continue to monitor, informed by our Fixed-PFMAM uses a committee-driven process for making overall investment decisions. Paired with our approved by the CIO and implemented by the portfolio management team for each client account. compliant manner. Throughout our engagement, Truman's engagement team has created and

4. Describe how the Firm monitors and controls portfolio risk.

constraints (3) maximize earnings. Our active management approach permits us to adjust the portfolio in while investment returns on remaining funds are optimized. Through our extensive market presence, we response to changes in the cash flow needs to help ensure that funds are available as they are needed PFMAM's objective is to (1) ensure the safety of principal, (2) provide needed liquidity and within these highest available yields. Moreover, we carefully monitor the markets to take advantage of investment have the necessary resources to undertake analysis with the objective to identify securities with the opportunities created by market volatility.

In order to help monitor and control portfolio risk, our portfolio management and monitoring approach

- flow requirements, budget, and sophistication. For example, bond proceeds are managed differently Portfolios are customized to each client's particular financial situation, investment balances, cash from operating funds.
- Portfolios are managed as a whole, rather than as a series of individual transactions.
- Portfolios are monitored simultaneously for value-added trade ideas, and to mitigate risk in volatile
- Portfolio characteristics such as duration, average maturity, credit quality and yield are designed and carefully implemented to meet each client's unique needs, policy constraints, and risk tolerance.
- α Investments are evaluated both for yield/return potential and risk. Careful risk management is constant and overriding consideration in all investment decisions.
- We regularly analyze investment alternatives and decide which sectors/maturities have value and then shop for them, rather than responding to broker pitches for what is "hot."
- Every effort is made to competitively bid trades to a minimum of three to five (when available) carefully selected brokers to seek best pricing.

monitoring tools as an early warning system to avoid negative surprises and conduct thorough issuer As detailed above, we employ a rigorous and diligent risk management process that includes reviews that encompasses fundamentals such as liquidity, earnings, debt-to-equity ratios, and other perform ongoing and continuous due diligence on every issuer held in the portfolio. We use various careful monitoring of holdings. Our primary goal will remain to keep Truman's portfolio safe. We



PFMAM Credit Risk Management Committee

and procedures related to PFMAM clients' credit exposure, monitors and performs oversight of PFMAM's additional restrictions and parameters applied to the approved lists do not rely solely on credit ratings but This committee is responsible for establishing credit policies and managing credit risk in PFMAM's fixed and opportunities to the needs and risk tolerance of our clients. We believe this process will continue to incorporate both quantitative and qualitative aspects of issuers to align our view of the associated risks allow us to help clients successfully navigate the markets during volatile times, such as the 2007-2009 income portfolios and meets as needed or at least once per month. It develops and approves policies aggregate fixed income credit exposure, establishes credit categories and restrictions on issuers as portfolio management initiatives with regard to the corporate and other credit-sensitive sectors. The necessary to enhance the approved lists to manage credit risk, and develops credit strategies and credit crisis and COVID-19 pandemic.

5. Describe how benchmarks are chosen or developed.

It is our philosophy that a performance benchmark should reflect the client's tolerance for risk. We have worked with Truman to select a performance benchmark that accurately reflects Truman's investment objectives and risk-return preferences procedures. The benchmark development process entailed iterative discussions with Truman's decision-makers and America ("BofA") 1-5 Year U.S. Treasury Index benchmark as an appropriate benchmark that provides included an in-depth discussion of various potential benchmarks and the risks and rewards associated with each. Ultimately, as a result of these discussions, Truman felt confident to select the ICE Bank of the appropriate balance between risk and return and also provides an accurate comparison of the performance of Truman's portfolio versus the performance of the larger high-quality fixed income investment markets.

clients seeking to grow the size of their assets, they often select a total return benchmark that measures investment policy. We typically use the ICE BofA Indexes to compare portfolio performance, as they are based on the targeted maturity range of the portfolio and the types of securities permitted by the client's considered industry standards. With this backdrop, when reevaluating Truman's benchmark, we would the overall growth of the portfolio. We most often assist entities with selecting total return benchmarks When selecting a benchmark, client objectives differ widely, and may include goals such as achieving predictable income, maintaining level earnings, or enhancing growth of overall portfolio value. With Treasury indexes, depending on Truman's current tolerance for risk. These benchmarks are often begin the benchmark recommendation process with either the ICE BofA 1-3 year or 1-5 year U.S. chosen by entities with similar circumstances.

fiduciary duty over the liquidation and transition of legacy assets to your firm's proposed target Describe the firm's approach to transitioning portfolios for new clients. Does your firm assume 6

As the incumbent service provider, this question is not applicable. By extending the engagement, Truman will not need to undergo a transition of the portfolio to a new provider.

1

Exhibit C: Investment Firm Prepared Qualifications

1. Provide a general overview of the firm, including parent and/or subsidiary companies.

PFMAM is a leading provider of independent investment advisory services to public entities and other institutional investors⁷ with \$196.4 billion in total fixed income assets, including \$148.7 billion in discretionary AUM and \$47.7 billion in non-discretionary AUA.⁸ We have been providing investment advisory services for more than 40 years.

PFMAM's predecessor firm was founded in 1978 to provide independent financial advisory services to the public sector. We began providing investment advisory services in 1980. These services have grown to include timely, market-driven portfolio management, bond proceeds reinvestment, portfolio design and accounting, as well as related services, such as arbitrage rebate calculation. In 2001, PFM Asset Management LLC was created as the entity through which we provide investment advisory services. PFMAM is headquartered in Harrisburg, Pennsylvania, and is an SEC-registered investment adviser. All fixed income investment and operations functions are directed from this location, along with legal, risk, compliance, marketing and client support. We have more than 295 employees located in 24 offices nationwide.⁹

In December 2021, PFMAM was purchased by U.S. Bancorp Asset Management ("USBAM"), a subsidiary of U.S. Bank National Association ("U.S. Bank"). PFMAM is a direct subsidiary of USBAM, which is a direct subsidiary of U.S. Bank. USBAM and U.S. Bank are, respectively, indirect and direct subsidiaries of U.S. Bancorp.

After PFMAM became a division of USBAM, the majority of our leaders and professionals remained in place to provide investment management, client service and day-to-day administration. Kenneth Schiebel, CFA, a 30-year PFMAM veteran, assumed the CIO role.

As part of U.S. Bank, we believe one of the primary benefits to our clients is an elevation of our additional resources, access to capital and the broad array of U.S. Bank's products, services and robust technology. For our clients who also use U.S. Bank as their custodian, our affiliation provides operational efficiencies while also helping to ensure appropriate information barriers to facilitate fully independent and segregated oversight of client assets.

Below, we describe PFMAM's affiliates.

- ► BondResource Partners, LP provides escrow verification services. In addition to investment advisory services, PFMAM also provides arbitrage rebate monitoring, escrow verification and tax compliance services.
- ► **PFM Fund Distributors**, **Inc.**, is a limited-purpose broker-dealer whose primary activity is to serve as the distributor for shares of the LGIPs, which we advise and administer, and the PFM Multi-Manager Series Trust (the "Trust"), which is a registered mutual fund we advise and administer.

⁷ Source: Largest Money Managers: 2022." Pensions & Investments, June 12, 2023. Money Manager data as of December 31, 2022.

⁸ As of December 31, 2023.

⁹ All statistical information as of December 31, 2023.

► **PFM Financial Services LLC** provides the Payment Solutions program, a simple, easy-to-use purchasing card program designed to save clients time and money.

For information regarding our parent company, U.S. Bank—including the bank's affiliations and subsidiaries, please refer to ir.usbank.com/investor-relations/financial-information/annual-reports.

2. State whether your firm, its parent or affiliate, is a registered investment advisor with the SEC under the Investment Advisors Act of 1940.

Yes. PFMAM is a registered investment advisor under the Investment Advisers Act of 1940. Please refer to a copy of our Form ADV, Parts 1, 2A and 2B, included in Appendix B.

3. Describe the firm's experience in providing similar products and services to other clients.

For more than 40 years, PFMAM has been managing fixed income assets for public sector clients like the Truman. As previously mentioned, nationally, we manage or advise on \$196.4 billion in total fixed income assets including \$148.7 billion in discretionary AUM and \$47.7 billion in non-discretionary AUA. Specifically in the State of Missouri, PFMAM manages \$3.8 billion in discretionary assets for institutional investors, including public entities, with more than 240 total investors using MOSIP's Liquid Series and Term Series.¹⁰

PFMAM is headquartered in Harrisburg with all fixed income investment and operations functions directed from this location, along with legal, risk, compliance, marketing and client support. Our engagement team, which includes Director Trisha Oppeau and Senior Managing Consultants Nick Kenny and Angie Hughes, averages 23 years of experience and will provide client relationship management from our St. Charles office.

Since our primary focus is on the public sector, we pay special attention to topics that are relevant to our public funds clients. Our focus on specific resource areas allows us to deliver high-quality customized services to each client. We manage operating funds, capital funds, reserve funds, and bond proceeds for institutional and governmental entities across the country. Our fixed income professionals are dedicated to all aspects of public investing, including portfolio management/strategy, technical/research analysts, compliance, accounting and client service. We believe that our professionals' successful management of high-quality assets is evidenced by a number of major accomplishments, including:

- Pioneering the nation's first grassroots LGIP in 1981;
- Successfully protecting our client assets during the 2007-2009 financial crisis and COVID-19 pandemic without a loss of principal due to default or bankruptcy;
- ► Adopting the CFA Institute's GIPS® in 2003;
- Surpassing \$200 billion of public funds under management and advisement in 2022;
- Helping develop Government Finance Officers Association ("GFOA") Best Practices related to investing public funds through membership on the GFOA's Committee on Treasury and Investment Management; and
- Maintaining an unblemished record of ethics and integrity.

¹⁰ Statistical information as of December 31, 2023.



PFMAM is a Pioneer in LGIP Development

In our 43 years serving LGIPs, we have developed the technological capabilities, experienced staff and infrastructure to meet the specific needs of LGIPs, and believe that because of this experience, we are well suited to continue providing investment management services to Truman.

We are pioneers and leaders in the development of LGIPs, having helped develop the first grass roots pool in Pennsylvania in 1981. *These pools have structures and objectives similar to the needs of Truman and have served the short-term investment and liquidity needs of approximately 5,990 active participants (as of December 31, 2023).*

This experience includes the administrative and operational support services currently needed for the pool programs, as well as investment advisory, pool accounting and investor recordkeeping, transfer agency services, arbitrage rebate and other services. We currently provide administration services for 18 statewide pool programs (as shown in the following graphic) representing assets of \$73.2 billion (as of December 31, 2023) whose focus is public-sector/institutional investors. We feel that our experience in the pool business gives us a unique understanding of how LGIP programs work and how we can best continue supporting Truman.

43 Years

EXPERIENCE MANAGING LGIPS

<u> 18</u>

LGIPS UNDER ADVISEMENT

\$73.2b

ASSETS UNDER MANAGEMENT



Protecting Clients' Assets

Our investment approach embraces Truman's key objectives of safety first, liquidity second, followed by return and diversification. This process helped us avoid principal losses during the financial crisis, while also providing adequate liquidity and competitive yields.

Familiarity with Public Funds Accounting Standards

The core of our business is our public funds client base, and our accounting and reporting personnel are intimately familiar with accounting standards and practices (including Government Accounting Standards Board guidance) that are important to our clients.

4. Provide the name, title, address, phone number and email address of the firm's primary contact.

Truman's primary contact for this engagement will continue to be Director Trish Oppeau.

Address: 1525 Kisker Road, St. Charles, MO 63304

► Phone Number: 314.619.1792

Email Address: oppeaut@pfmam.com

5. Provide no less than five (5) customer references with contact, position, phone number and email.

In the following table, we provide five client references we deem comparable to Truman. As an existing client, Truman is familiar with the quality and breadth of our services. We encourage Truman to contact the following references to learn more about the quality of client service and fixed income investment advisory services these clients have also experienced with PFMAM.¹¹

Client Name and Address	Client Contact Information	
Northwest Missouri State University 800 University Drive Maryville, MO 64468	Mary Collins, Assistant Vice President of Finance Phone: 660.562.1599 Email: maryc@nwmissouri.edu	
University of Central Missouri 415 E. Clark Street Warrensburg, MO 64093	Bill Hawley, Vice President for Finance and Operations Phone: 877.729.8266 Email: hawley@ucmo.edu	
City of Independence 111 East Maple Street Independence, MO 64050	Cindy Gray, Finance Director Phone: 816.325.7062 Email: cgray@indepmo.org	

¹¹ **CONFIDENTIAL AND PROPRIETARY INFORMATION.** Use or disclosure of data contained on this page is subject to the restriction on the Confidential and Proprietary Information Disclaimer on the back of the table of contents.

Client Name and Address	Client Contact Information
Southern Illinois University 1400 Douglas Drive Carbondale, IL 62901	Tina Galik, Assistant Vice President for Financial and Administrative Affairs & Assistant Treasurer Phone: 618.453.6676
University of Illinois	Email: tgalik@siu.edu Sarah M. Crane, Senior Director of Capital
247E Henry Administration Building, MC – 356 506 South Wright Street Urbana, IL 61801	Financing, Treasury Operations Phone: 217.333.0783 Email: smcrane@uillinois.edu

6. State whether the firm, or any of its subsidiaries or affiliates, have been involved in any litigation or censure by the SEC, Department of Labor, or any other regulatory authority within the last five (5) years? If so, explain the nature of the litigation and the outcome/resolution.

There has been no litigation or censure by the SEC, Department of Labor, or any other regulatory authority involving PFMAM within the last five years.

Exhibit D: Investment Firm Prepared Pricing Schedule

1. Pricing for all aspects of the requirements specified in this RFP.

PFMAM believes that our asset-based fee structure is a competitive, unbiased cost-effective approach to meeting Truman's investment needs for its portfolio. The proposed fee schedule is outlined in the following table. This is the only compensation that PFMAM is paid, and our fee encompasses all of our proposed services including cash flow analysis, portfolio management, investment policy review, credit research, and ongoing investment training and education, along with all travel and out-of-pocket expenses. We believe this fee schedule offers Truman a high-value investment program at a reasonable price. Fees are charged monthly in arrears based on the daily net AUM on an amortized cost basis, including accrued interest, for the month.

Assets Under Management	Annual Fee
First \$50 million	9 basis points (0.09%)
Next \$50 million	7 basis points (0.07%)
Next \$100 million	6 basis points (0.06%)

Annual minimum fee of \$40,000 applies to all accounts.

This fee does not include custody fees and only applies to assets in PFMAM-managed portfolios, not to Truman's other assets, including balances in local government investment pools such as MOSIP.¹²

¹² Please see important MOSIP disclaimer on the back of the table of contents.

ITEM K Enrollment Fees

DESCRIPTION AND BACKGROUND

For Fiscal Year 2025, the Governor recommended a 3% increase in state support for Truman. To offset cost increases due to inflation that state appropriations will not cover, an increase of 3.9% is recommended for undergraduate tuition starting with the 2024 Fall Semester.

No changes in designated fees, such as the Athletic Fee, Health Fee, or Student Activity Fee, are currently proposed. The charge for the Freshman Orientation Program is also recommended to remain at the current level. The amount of base tuition designated for the operation of the Student Union is recommended to increase by \$30 for a full-time student. This increase is needed to partially cover the increased operating costs of the facility. With the proposed increase, tuition and required fees will increase by \$368 for a Missouri resident undergraduate student for the 2024-25 Academic Year.

Tuition for graduate programs has been transitioning to a tiered approach, which will be fully implemented for 2024-25. This consolidates fees and tuition into a single "flat rate" per credit hour for each tier. Previously, rates distinguished between in-person and online classes. This distinction is being eliminated. The proposed tiers are 3.9% percent above the equivalent graduate tuition and fee rates for 2023-24 and apply to all graduate courses regardless of delivery method.

RECOMMENDED ACTION

BE IT RESOLVED that the following enrollment fees for full-time students be approved, effective with the 2024 Fall Semester:

1) Undergraduate students who are enrolled in 12 or more, but less than 18, hours of academic credit for each semester:

Missouri Students \$9,500 per academic year Out-of-State Students \$18,228 per academic year

2) The President is authorized to establish graduate pricing tiers that account for specialized and high-cost graduate programs and are competitive with other institutions. Such rates must be designed to include all the designated fees with a single cost per credit hour.

BE IT FURTHER RESOLVED that the designated fee for the Student Recreation Center included above be maintained at \$222 for each full-time equivalent student per academic year; and

BE IT FURTHER RESOLVED that the designated fee for the Student Union included above be increased to \$320 for each full-time equivalent student per academic year; and

BE IT FURTHER RESOLVED that the following additional enrollment fees for students enrolled in 6 or more semester hours during the academic year be maintained and approved as follows:

- 1) A student activity fee of \$100 per academic year (\$50 per semester);
- 2) A student health fee of \$78 per academic year (\$39 per semester);
- 3) An athletic fee of \$116 per academic year (\$58 per semester);
- 4) An information/technology (itech) fee of \$34 per academic year (\$17 per semester); and
- 5) A sustainability fee of \$10 per academic year (\$5 per semester).

BE IT FURTHER RESOLVED that the freshman orientation fee remain at \$350 for freshman students during the fall semester and a corresponding fee for freshman students participating in comparable orientation programs during other semesters, with each freshman student to pay such an orientation fee only a single time; and

BE IT FURTHER RESOLVED that the President of the University is authorized to charge tuition and fees for 2024-25 as outlined in Table 4 of the attachment; and

BE IT FURTHER RESOLVED that the President of the University is authorized to establish summer school rates designed to enhance enrollment in such programs; and

BE IT FURTHER RESOLVED that the enrollment fees for part-time students, interim sessions, study abroad, professional development, specialized graduate programs, online programs, and the other enrollment fees and miscellaneous charges not listed in this resolution be established by the President of the University, based on the above fees and charges, in accordance with Section 11.010 and 11.020 of the Code of Policies; and

BE IT FURTHER RESOLVED that a copy of the background information and rationale for this fee proposal be attached to the minutes as an exhibit.

Moved by Seconded by			Nov
Vote:	Burkemper Christofferson Cozette Dameron Gingrich Lovegreen	Aye	Nay

ATTACHMENT

Background Information and Rationale for FY2025 Enrollment Fee Proposal

Background Information and Rationale for FY2025 Enrollment Fee Proposal

Based on the increase in state funding recommended by the Governor for Fiscal Year 2025, the Council on Public Higher Education (COPHE) institutions have indicated that most plan to increase general tuition by three to five percent for 2024-25. This excludes mandatory fees and other costs. Several institutions blended online and traditional on-campus tuition rates for 2023-24, which resulted in higher overall rates at those campuses. The University of Missouri plans to shift to differential tuition rates by academic program, as authorized in House Bill 297, over the next few years. This transition will make it more difficult to compare costs by institution in the future.

Comparisons of total costs for 2024-25, including mandatory fees, are not available at this time. However, Table 1 outlines typical tuition and fees for a full-time undergraduate by campus for 2023-24. Truman had maintained its relative position on this list for several years but dropped lower after significant increases at Missouri State, Central, and Northwest last year after they introduced new blended traditional and online tuition rates.

Proposed Actual Tuition Charged for 2024-25

With the 2024-25 increase of 3.9% applied to 2023-24 charged amounts, the increase to full-time students would be \$368 for a Missouri undergraduate. As expressed in the cost per credit hour, the proposed increase is \$15.33 per credit hour for a Missouri undergraduate student. The total increase for a student living on-campus will be \$795 for the academic year. Costs for 2024-25 for undergraduate students are outlined in Table 4. Non-resident tuition will increase by 3.9%, and the cost per credit hour for graduate programs will increase by 3.9 percent.

TABLE 1

2023-24 Comprehensive Fees Missouri State-Supported Four-Year Institutions Tuition and Fees for a Typical Full-Time Undergraduate Missouri Resident

	Academic Year Costs	<u>Index</u>
Harris-Stowe	\$ 6,442	78
Missouri Southern	\$ 8,400	92
Lincoln	\$ 8,937	97
Missouri Western	\$ 8,970	95
Truman	\$ 9,470	100
Southeast	\$ 9,495	104
Missouri State	\$ 9,582	105
Central	\$ 9,735	108
Northwest	\$12,727	137
UMKC	\$12,734	136
UM-Columbia	\$14,029	134
UMSL	\$14,400	137
MoS&T	\$14,462	134

The chart is indexed with Truman at 100 to illustrate relative costs by campus.

Source: Department of Higher Education FY2024 Comprehensive Fee Schedule

This reflects tuition costs and all required fees for a typical full-time student carrying 15 hours each semester and excludes any program or lab fees.

TABLE 2

Academic Year Tuition and Fees for Undergraduates

Missouri Resident	<u>202</u>	1-22	202	2-23	<u>202</u>	<u>3-24</u>	202	<u>4-25</u>	2023-24 to 2024-25 % Change
Unrestricted Tuition		,923	\$8	,218	\$8	,620	\$8	,958	+3.9%
Student Union Building Fee	Ψ,	220	40	250	Ψ.	290	40	320	+10.3%
Student Recreation Center Fee		222		222		222		222	+0.0%
Subtotal	\$8	3,365	\$8	3,690	\$9	,132	\$9	,500	+4.0%
Student Activity Fee*	\$	90	\$	90	\$	100	\$	100	+0.0%
Student Health Fee		74		74		78		78	+0.0%
Athletic Fee*		116		116		116		116	+0.0%
Information/Technology Fee	*	34		34		34		34	+0.0%
Sustainability Fee*		10		10		10		10	+0.0%
·									
Base Subtotal	\$	324	\$	324	\$	338	\$	338	+0.0%
TOTAL	\$8	,689	\$9	,014	\$9	,470	\$9	,838	+3.9%
		,		,		,			
									2023-24 to
Non-Missouri Residents	202	1-22	202	2-23	202	3-24	202	<u>4-25</u>	2024-25 % Change
Unrestricted Tuition	\$15	,644	\$16	,240	\$17	,020	\$17	,686	+3.9%
Student Union Building Fee		220		250		290		320	+10.3%
Student Recreation Center Fee		222		222		222		222	+0.0%
_									
Base Subtotal	\$16	,086	\$16	,712	\$17	,532	\$18	220	14.00/
			ω_{10}	./14			010	.220	T4.U70
		,000	ΨΙΟ	,/12	ΨΙΊ	,552	φ10	,228	+4.0%
Student Activity Fee*	\$								
Student Activity Fee* Student Health Fee	\$	90	\$	90	\$	100	\$	100	+0.0%
Student Health Fee	\$	90 74		90 74		100 78		100 78	+0.0% +0.0%
Student Health Fee Athletic Fee*		90 74 116		90 74 116		100 78 116		100 78 116	+0.0% +0.0% +0.0%
Student Health Fee Athletic Fee* Information/Technology Fee		90 74 116 34		90 74 116 34		100 78 116 34		100 78 116 34	+0.0% +0.0% +0.0% +0.0%
Student Health Fee Athletic Fee*		90 74 116		90 74 116		100 78 116		100 78 116	+0.0% +0.0% +0.0%
Student Health Fee Athletic Fee* Information/Technology Fee		90 74 116 34		90 74 116 34		100 78 116 34		100 78 116 34	+0.0% +0.0% +0.0% +0.0%
Student Health Fee Athletic Fee* Information/Technology Fee Sustainability Fee*	e* 	90 74 116 34 10	\$	90 74 116 34 10	\$	100 78 116 34 10	\$	100 78 116 34 10	+0.0% +0.0% +0.0% +0.0% +0.0%
Student Health Fee Athletic Fee* Information/Technology Fee Sustainability Fee*	* \$	90 74 116 34 10	\$	90 74 116 34 10	\$	100 78 116 34 10	\$	100 78 116 34 10	+0.0% +0.0% +0.0% +0.0% +0.0%

^{*}Student Initiated Fee

TABLE 3

Academic Year Tuition and Fees for Graduate Students

<u>Tier</u>	<u>Programs</u>	<u>2022-23</u>	2023-24	<u>2024-25</u>	% Change
1 2	Gifted MA English MA, ABA Certificate,	\$295 \$465	\$310 \$488	\$322 \$507	+3.9% +3.9%
3*	ABA/Disability Studies MA, Leadership MA, Other Athletic Training, Communication Disorders, Education (MAE), Music MA, Data Science Certificate, Data Science MS		\$504	\$523	+3.9%
4 5	Future programs, not yet determined Accounting MAc, Counseling MA	\$515	\$541	\$562	+3.9%

These rates include all mandatory fees.

^{*}new tier for 2023-24

TABLE 4

Proposed Charged Tuition, Required Fees, and Residence Hall Charges

	2021-22	<u>2022-23</u>	2023-24	2024-25	2023-24 to 2024-25 % Change
Undergraduate Missouri Resident					
Tuition*	\$ 8,365	\$ 8,690	\$ 9,132	\$ 9,500	+4.0%
Designated Fees	324	324	338	338	+0.0%
Residence Hall	9,313	9,935	10,701	11,128	+4.0%
TOTAL	\$18,002	\$18,949	\$20,171	\$20,966	+3.9%
Undergraduate Non-Missouri Resid	ent				
Tuition*	\$16,086	\$16,712	\$17,532	\$18,228	+4.0%
Designated Fees	324	324	338	338	+0.0%
Residence Hall	9,313	9,935	10,701	11,128	+4.0%
TOTAL	\$25,723	\$26,971	\$28,571	\$29,694	+3.9%

The cost of the Residence Hall is based on an average double room rate and standard meal plan. Rates were approved at the February 2024 Board of Governors meeting.

^{*}Tuition for 2024-25 includes the Student Union Building (\$320) and Student Recreation Center (\$222) as required fees. Designated fees include Student Activity (\$100), Student Health (\$78), Athletic Fee (\$116), Information/Technology (\$34), and Sustainability (\$10).

ITEM L Bookstore Contractor

DESCRIPTION AND BACKGROUND

The Truman Bookstore is located on the first floor of the Student Union Building. It is currently operated under contract with Follett Higher Education Group, and this agreement expires on June 30, 2024. Bookstore operations provide a commission based on sales volume. In 2023, new and used books accounted for 30% of sales, rentals 12%, digital books 16%, supplies and technology 13%, and apparel 28%. The commissions from sales are utilized to cover a portion of the operating costs of the Student Union Building.

A Request for Proposal (RFP) was published on the University's website and MissouriBUYS, the statewide eProcurement system. The University also sent specific invitations to eleven recognized bookstore contractors. Five contractors submitted proposals. A committee reviewed these proposals and selected three finalists for presentations in late February and early March. The committee also requested follow-up information from the finalists to assist in the decision-making process. Based upon an analysis of the proposals, presentations, reference checks, and proposed marketing and pricing strategies, it is recommended that Barnes and Noble College be awarded the contract.

The overall proposal from Barnes and Noble College provides the best financial options for students while still generating operating revenue and commissions for the Student Union Building operations. The proposal also includes funding to renovate the existing bookstore facility.

RECOMMENDED ACTION

WHEREAS, the current contract for the operation of the Truman Bookstore expires on June 30, 2024; and

WHEREAS, the University has issued a Request for Proposal (RFP) in accordance with University procedures for a new five-year contract for operation of the Truman Bookstore:

NOW, THEREFORE, BE IT RESOLVED that the President of the University be authorized to accept the proposal of Barnes & Noble College for the operation of the Truman Bookstore; and

BE IT FURTHER RESOLVED that the President of the University, or her designee, be authorized to sign a contract with Barnes & Noble College for a five-year period, with the option of five additional one-year renewals beginning July 1, 2024.

Moved by	
Seconded by	WVD1ANDAN COLOR OF THE STATE OF

		Aye	Nay
Vote:	Burkemper Christofferson		
	Cozette	Well-board Annual Control of Cont	
	Dameron	and and and the second and the secon	4477477
	Gingrich		
	Lovegreen		

ATTACHMENT

Barnes & Noble College Proposal

Barnes & Noble College Proposal

The complete proposal including attachments is over 120 pages. The following sections have been selected to provide a summary of the proposed transition to Barnes & Noble College.

BARNES & NOBLE COLLEGE



Proposal for RFP Project SP24-01 for Campus Bookstore Services





February 1, 2024 @ 2:00 p.m. CST

SUBMITTED TO:

Laura Thrasher & Sarah Jones

Purchasing Department Truman State University (660) 785-4326 Ithrasher@truman.edu / sjones@truman.edu

SUBMITTED BY:

Aaron Beckmann

Director, Strategic Partnerships Barnes & Noble College (573) 303-4380 abeckmann@bncollege.com

Marc Eckhart

VP, Strategic Partnerships Barnes & Noble College (979) 571-5945 meckhart@bncollege.com

Executive Summary

Barnes & Noble College has developed a differentiated set of assets specifically designed to support the academic journey of students, and deliver superior customer experiences for the campus communities served by our college and university partners.

FACILITATING THE ACADEMIC JOURNEY

We offer our partner institutions the most comprehensive assortment of affordable print and digital textbooks in the industry, proven to facilitate a more successful academic journey for students and faculty.

- Partnerships with all major publishers, access to the industry's largest inventory of used textbooks (through MBS, our wholly owned textbook wholesale facility) and over 3.2M digital titles through our partnership with VitalSource™
- Innovative inclusive and equitable access programs that supports student success by ensuring students have access to all their course materials by the first day of class
- Dedicated Student Concierge portal with LMS and SSO integration, providing a highly personalized experience for students to obtain course materials
- Industry leading Adoption & Insights Portal for faculty and administration, with exclusive features like one-click re-adopt, affordability finder and customer support
- The most advanced digital learning platform, Bookshelf
- Full price transparency on all course materials, pricematch guarantee, and buy-back program to increase customer confidence
- Highest satisfaction rating for overall course material program support*
- Highest satisfaction rating for inclusive and equitable access programs*

RE-IMAGINING THE RETAIL EXPERIENCE

We partner with you to bring world-class, innovative capabilities and experiences to your campus. From store design to merchandising to localization, we create must-visit destinations and retail experiences that are proven to deliver better experiences for students, alumni, families, and guests.

- Store design expertise that transforms campus stores into modern, inviting, and differentiated retail environments and community hubs
- Partnership with global leaders in collegiate logo apparel Fanatics and Lids, we offer partner schools the largest selection of emblematic clothing and gifts
 customized for your unique needs

- Be Well. Be You.™ by Barnes & Noble College
 is commitment to the well-being of the campus
 communities we serve through a thoughtfully curated
 collection of products designed to calm and recharge
 your mind & body
- An advanced e-commerce platform for a seamless omni-channel experience -- for course materials, logo merchandise, supplies, technology, graduation products, and other general supplies
- Innovative in-store merchandising strategies such as "All Things College" to showcase all-things Truman State University.
- Highest satisfaction rating for both emblematic and general merchandise assortment, and for retail innovation*

ENHANCING YOUR BRAND

Through differentiated retail experiences and worldclass marketing capabilities, we help schools enhance their brand with students, families, alumni and fans.

- On-campus and in-store localized events based on your academic and athletic calendar to engage your campus communities
- Performance-based digital marketing to drive revenue contribution to your institution
- Data-driven customer life-cycle marketing expertise to acquire new customers, maximize revenue from existing customers, and support key campus initiatives for admissions, alumni relations, and more
- Highest satisfaction rating for support of the institutions brand*

Finally, we are proud of the experiences we are able to deliver for our partners. This is reflected in the satisfaction students have in our stores (over 90%) and the strong relationships (94% retention rate) we have developed with our partner institutions.

^{*}Hanover Research. 2022 National College Bookstore Partner Satisfaction Survey of 380 institutions July - September 2022. Hanover Research is a leading full-service independently operated research firm with 700+ higher education and K-12 clients that was named a Top 50 Research Firm by the Insights Association and the American Marketing Association in 2020.

Exhibit B: Contractor Prepared Proposal

i. provide an overview of the contractor's organization, including parent and/or subsidiary companies;

Barnes & Noble College is your academic, retail and research partner. For more than 55 years, we have paved the way in campus store operations, creating learning and retail experiences that support, engage and build loyalty among our academic communities.

OUR HISTORY

Barnes & Noble College's success is based on our long history of delivering exceptional service, new technologies, sound investments and innovative products and programs – starting with one modest store location in New York City in 1965.

Len Riggio, the company's founder, began his bookselling career while attending New York University, in the early 1960s. Working as a clerk in the NYU Campus Store, he became convinced that he could do a better job serving students, and in 1965, he opened a competing store in Manhattan's Greenwich Village, called the Student Book Exchange (SBX). The store quickly became one of New York's finest campus stores, and by 1968, the company had signed its first on-campus management contract.

Today, Barnes & Noble College has expanded to operate 1,271 physical, virtual and custom stores at colleges, universities and K-12 schools nationwide. Our mission is to enhance the social and academic experience for students, and empower them to be successful – both in and out of the classroom – providing a variety of products and services to support the student college journey.

In August 2015, Barnes & Noble Education, Inc. (NYSE: BNED) became an independent public company and parent of Barnes & Noble College. Becoming a public company allowed BNED to pursue greater growth opportunities in the education sector, including expanding its digital capabilities, creating innovative academic programs, such as First Day® and Adoption & Insights Portal, as well as adding companies, including MBS Textbook Exchange, to its family of brands.

As the industry continues to change and technology becomes essential to academic learning, powerful new learning tools, methods of ensuring academic success and breakthroughs in content delivery are rapidly changing students' lives. Barnes & Noble College is integrating these remarkable advances through its suite of digital learning tools, including BNC OER+ Courseware (formerly LoudCloud), a platform for the

next generation of learning and analytics. By seamlessly melding services and technologies, Barnes & Noble College has given students, faculty and our college partners a richer, success-oriented learning experience.

Today, Barnes & Noble College operates 1,271 physical, virtual and custom stores, and is a strategic partner to more than 9,000 publishers worldwide.

In February 2017, Barnes & Noble Education, Inc. acquired MBS Textbook Exchange, LLC, the largest contract operator of virtual campus stores for the institutional client market and definitively the largest used textbook wholesalers in the U.S. Together, MBS and Barnes & Noble College serve more than six million students enrolled in higher education and K-12 institutions. This acquisition strengthens our ability to support student outcomes by providing complete, affordable solutions that empower students and faculty, and also offers our campus partners physical, virtual and hybrid campus store models. With access to MBS's high-performance supply chain logistics, we will further streamline the course material sourcing and purchasing process for students and faculty to deliver an even greater shopping experience.

In August 2019, Barnes & Noble Education, Inc. announced a new agreement with VitalSource™
Technologies. Under the agreement, VitalSource's technology will power the BNC First Day® inclusive and exclusive access platform, bringing together VitalSource's advanced technology and Barnes & Noble College's unparalleled campus and publisher relationships. This partnership drives access, convenience and affordability for students nationwide, making it easier for faculty members and academic leadership to implement an inclusive or equitable access solution on their campus.

In December 2020, Barnes & Noble Education, Inc. entered into a long-term strategic partnership with the Fanatics Brands family, the leading e-commerce retailer dedicated to sports and emblematic collegiate apparel and headwear. This alliance is designed to significantly accelerate scaled digital and e-commerce services

to our campus partners in the licensed sports and emblematic merchandise category. It also allows us to continue to do what we do best, while benefiting from Fanatics' strengths in e-commerce and merchandising.

ORGANIZATIONAL STRENGTH

Barnes & Noble College is a wholly owned subsidiary of Barnes & Noble Education ("BNED"), a publicly traded company. As a public company, Barnes & Noble Education is financially transparent, offering our partners complete visibility into our financial health and strategies for growth. Our financial performance, business strategy, operations, management actions and other decisions are available to all.

Barnes & Noble Education is a critical part of the higher education ecosystem and we have long acted as a strategic partner, collaborator and support system for the collegiate institutions we proudly serve. Our key strategic initiatives are focused on our retail business, including course material sales, executing on our First Day® Complete equitable access model, and general merchandise.

During the second half of fiscal 2023, BNED made substantial progress on its cost reduction initiatives and expects to significantly improve adjusted EBITDA in fiscal 2024 and is positioned to consistently grow adjusted EBITDA over the next several years. We currently have a \$380 million credit facility to fund our operations.

Our campus partners are looking for complete solutions that will empower their students and faculty, and will drive success in and out of the classroom. Bringing together Barnes & Noble College, MBS and Fanatics – a union of three industry leaders – allows us to deliver exactly that. We are committed to supporting our partners, while continuing to innovate to bring products and services that are relevant and have greater impact across the campus communities we serve.

What we are most proud of, however, is our customer satisfaction – one of our highest priorities – which remains exceptionally strong, with 92% of our existing campus partners rating our partnership as good, very good or excellent, and 94% renewing or extending their contracts over the past three fiscal years.

Campus Store Management & Operational Plan

We believe the purpose of today's campus store is more than a place to purchase textbooks, supplies, or apparel. The campus store experiences we create for our partner institutions serve as a vibrant hub of college life, learning and community. We create retail and educational experiences that support faculty, and student academic success, connect communities, celebrate the brand, and build loyalty. Partnering with Barnes & Noble College helps enhance student success – and secures a consistent revenue stream for Truman State University.

Our operations plan is informed through decades of successful partnership and management of campus stores of many of the largest and most prestigious higher education institutions nationwide including 2 year and 4 year institutions. Each plan is highly customized to the unique needs, objectives, and mission of each school, and designed to elevate the academic and retail experiences for students, families, faculty, alumni and fans. In partnership with Truman State University, we are committed to creating a campus store that will facilitate a better academic journey for students, re-imagine collegiate retail, and enhance your national brand.

The operations plan created for Truman State University, will be shaped by the following:

VOICE OF THE CUSTOMER INSIGHTS

Success as your strategic partner comes only through a deep understanding of the higher education marketplace and by listening to the individual voices on your campus. Listening to and learning from the needs and wants of Truman State University students and faculty will guide our solutions as we design programs that show your students, faculty and campus community all the ways the Truman State University Campus Store can support their needs.

LEADING COURSE MATERIAL SOLUTIONS WITH A FOCUS ON AFFORDABILITY

Our mission for more than 55 years has been to help students succeed. Providing access to the most comprehensive catalog of low-cost course materials in the industry and driving maximum savings for your students is core to that commitment. Since launching the industry's first textbook rental program to the introduction of our innovative courseware solutions — most notably our inclusive—and equitable access First Day® programs — we lead the charge in course material affordability and innovation.

We are delivering new ways for students to save money through partnerships with VitalSource™, McGraw Hill, Pearson and Cengage that provide the most expansive and low-cost rental and digital course materials possible – including access to more than two million digital titles, through the most advanced digital learning platform, Bookshelf..

We are also a committed supporter of the OER movement and have developed a robust suite of solutions that provide institutions a simple path to adopt high quality OER materials.

Lastly, our Price Match program guarantees your students receive the best prices available on their course materials by price matching textbooks offered from local brick-and-mortar campus stores, or online retailers such as Amazon.

UNPARALLELED PRODUCT ASSORTMENT

Your campus store will stock general school and office supplies, and specific materials and tools required for all curricula. Our vendor partnerships guarantee that whatever your curriculum requirements, your campus store will carry all required supplies and tools, including technology products to service the everevolving needs of today's students. In addition, we offer student essentials, such as bags, personal accessories, drinkware, graduation regalia, diploma frames and light reading material. Through our partnership with Fanatics and Lids we also offer the largest assortment of licensed collegiate apparel and gifts that are localized for your campus community. Finally, we offer a highly curated and exclusive collection of products, designed to support the well-being of students and the campus communities it serves, Be Well. Be You.™ by Barnes & Noble College.

A COMMITTED, ENERGETIC TEAM

Your store management and employees are highly trained and motivated to provide your students, faculty, staff and guests with exceptional service and support. They will be empowered to deliver an unmatched in-

store experience, including special events, programs and initiatives in the store and on campus, and through social media that drives engagement with the campus communities of Truman State University.

A DISTINCTIVE STORE DESIGN SHAPED BY THE LATEST RETAIL SCIENCE

Our expert store designers will create a campus store experience that meets the needs and tastes of Truman State University reflecting your academic, cultural, historical, and athletic presence. Plans will include an attractive and more functional layout with high-impact merchandise displays that showcase the brand, and technology-led experiences and engaging moments that optimize the shopping experience and sales performance.

OMNI-CHANNEL EXPERIENCES

Your highly personalized and engaging e-commerce site will celebrate your school's brand and create a seamless omni-channel experience for students and customers. The online shopping experience builds on the features your store customers enjoy by delivering even more personalization, selection, and convenience.

Our partnership with Fanatics enhances our already strong retail foundation by utilizing Fanatics' strengths in e-commerce, analytics, and merchandising. Using the latest e-commerce technologies and engagement platforms, we will connect your customers with exactly what they want, to deliver optimal sales results.

CUTTING-EDGE TECHNOLOGIES

Leading technology, including our state-of-the-art POS system and ePlanner software, Adoption & Insights Portal and Campus Connect Technologies - such as LMS integration and Registration Integration – will optimize operations in the Truman State University Campus Store, streamline communications and enhance customer service. This guarantees fast in-store check-out times and an easy-to-use online experience.

ENHANCED SOCIAL EXPERIENCE

Our research shows students want to hear from the campus store, and they believe the campus store can make their transition to college easier. Our stores become social hubs on campus, hosting events such as exclusive VIP shopping nights for new students; career workshops that help students on their journey to find a job after college; and De-Stress Fests, where we help students deal with the stress of final exams through fun, relaxing activities, such as chair massages, games, coloring and even bringing in puppies so students can play with them.

General Merchandise



Barnes & Noble College brings a future-focused vision to our retail solutions that will elevate the general merchandise capabilities of Truman State University Campus Store. We will use our vast retail experience to offer the best assortment of emblematic merchandise, non-emblematic merchandise, supplies and student essentials to your campus community.

LARGEST ASSORTMENT OF MERCHANDISE

Through our exclusive partnership with Fanatics and Lids, Truman State University campus communities will have access to the largest assortment of emblematic apparel and gifts in the industry. With dedicated planners and buyers for the Truman State University Campus Store, we can localize an assortment that provides modern collegiate fashion, and highlights Truman State University accomplishments while responding to local trends.

ALL MAJOR ATHLETIC AND FASHION BRANDS

We offer the latest apparel from major athletic brands, including Truman State University's core licensee partners - Nike, Champion, and '47 Brand. While we would build significant brand presence for these three partners in the store and online, this would be augmented with a wide range of supporting licensees, including Vineyard Vines, Tommy Bahama, TASC Active Wear, Peter Millar, Johnnie O, and Fair Harbor for men, Dooney & Bourke, Wear by Erin Andrews for women, minority-owned vendors such as Pro Standard and Tones of Melanin, and exclusive brand collections like Cactus Jack x Mitchell & Ness among others.

SHOWCASING STYLES THAT CREATE DEMAND

Our assortment strategy includes offering styles, silhouettes, and fabrics based on trends that create demand and increase the frequency of customer traffic to your brick & mortar and e-commerce stores. Leveraging Lids, we also offer the largest assortment of headwear and hard goods in the college campus store market.

DATA AND ANALYTICS TO MAXIMIZE SALES

The Truman State University Campus Store would benefit from the combined power of data and analysis from Barnes & Noble College for the brick-and-mortar business, and from Fanatics on the e-commerce front. With a focus on data analytics, our buying and planning teams will analyze sales performance to achieve continuous improvement in sell-through, merchandise turns and revenue growth. We will maintain a balance of both imported goods for evergreen products with high rates of expected sell-through, as well as domestic chase replenishment inventory for lower minimum order quantity items and in-season hot markets that arise.

Leveraging our partnership with global leaders in apparel led to a 24.8% YoY increase in FY23 for national emblematic logo sales.

KEY DIFFERENTIATORS

Barnes & Noble College has developed a differentiated set of assets specifically designed to support the academic journey of students, and deliver superior customer experiences for the campus communities served by our college and university partners.

FACILITATING THE ACADEMIC JOURNEY

We offer our partner institutions the most comprehensive assortment of affordable print and digital textbooks in the industry, proven to facilitate a more successful academic journey for students and faculty.

- Partnerships with all major publishers, access to the industry's largest inventory of used textbooks (through MBS, our wholly owned textbook wholesale facility) and over 3.2M digital titles through our partnership with VitalSource™
- Innovative inclusive and equitable access programs that supports student success by ensuring students have access to all their course materials by the first day of class
- Dedicated Student Concierge portal with LMS and SSO integration, providing a highly personalized experience for students to obtain course materials
- Industry leading Adoption & Insights Portal for faculty and administration, with exclusive features like one-click re-adopt, affordability finder and customer support
- The most advanced digital learning platform,
 Bookshelf with unique features like CoachMe™
- Price-match guarantee, and buy-back programs to increase customer confidence
- Highest satisfaction rating for overall course material program support*
- Highest satisfaction rating for inclusive and equitable access programs*

RE-IMAGINING THE RETAIL EXPERIENCE

We partner with you to bring world-class, innovative capabilities and experiences to your campus. From store design to merchandising to localization, we create must-visit destinations and retail experiences that are proven to deliver better experiences for students, alumni, families, and guests.

- Store design expertise that transforms campus stores into modern, inviting, and differentiated retail environments and community hubs
- Partnership with global leaders in collegiate logo apparel Fanatics and Lids, we offer partner schools the largest selection of emblematic clothing and gifts

- customized for your unique needs
- Be Well. Be You.™ by Barnes & Noble College is a commitment to the well-being of the campus communities we serve through a thoughtfully curated collection of products designed to calm and recharge your mind & body
- An advanced e-commerce platform for a seamless omni-channel experience -- for course materials, logo merchandise, supplies, technology, graduation products, and other general supplies
- Innovative in-store merchandising strategies such as "All Things College" to showcase all-things Truman State University.
- Highest satisfaction rating for both emblematic and general merchandise assortment, and for retail innovation*

ENHANCING YOUR BRAND

Through differentiated retail experiences and worldclass marketing capabilities, we help schools enhance their brand with students, families, alumni and fans.

- On-campus and in-store localized events based on your academic and athletic calendar to engage your campus communities
- Performance-based digital marketing to drive revenue contribution to your institution
- Data-driven customer life-cycle marketing expertise to acquire new customers, maximize revenue from existing customers, and support key campus initiatives for admissions, alumni relations, and more
- Highest satisfaction rating for support of the institutions brand*

Finally, we are proud of the experiences we are able to deliver for our partners. This is reflected in the satisfaction students have in our stores (over 90%) and the strong relationships (94% retention rate) we have developed with our partner institutions.

^{&#}x27;Hanover Research. 2022 National College Bookstore Partner Satisfaction Survey of 380 institutions July - September 2022. Hanover Research is a leading full-service independently operated research firm with 700+ higher education and K-12 clients that was named a Top 50 Research Firm by the Insights Association and the American Marketing Association in 2020.

TRUMAN STATE UNIVERSITY CAMPUS STORE DESIGN

PURSUING OPPORTUNITIES TO ELEVATE THE GUEST EXPERIENCE

2.1.24





TRUMAN STATE UNIVERSITY



INVITATION
AND
CELEBRATION
AT YOUR
FRONT DOOR






BOLD ENTRY BRANDING STATEMENT

Go bold with the TSU Branding. There is no second chance to make a great first impression.

BEFORE



NEW, RELOCATED, POINT OF SALE EXPERIENCE

The cashwrap will be redesigned and positioned deeper into the store to open up the best real estate for TSU branded apparel and gifts.

We are pleased to present the following best and final offer to Truman State University. Our offer is based on running a traditional course materials program for the life of the agreement, with an additional financial incentive if Truman State chooses to transition to the First Day Complete program.

BOOKSTORE MANAGEMENT WITH A TRADITIONAL COURSE MATERIALS PROGRAM

CALCULATED COMMISSIONS:

0.0% of all Gross Course Materials and General Merchandise Sales

CAPITAL INVESTMENT: \$85,000

FINANCIAL INCENTIVE WITH A TRANSITION TO FIRST DAY COMPLETE

CALCULATED COMMISSIONS:

5.0% of all Gross Course Materials Sales

AND

14.1% of all Gross General Merchandise Sales up to \$350,000

15.1% of all Gross General Merchandise Sales over \$350.000

CAPITAL INVESTMENT: \$115,000

With the implementation of First Day Complete, Barnes & Noble College will invest an additional \$115,000 to continue to reinvest and renovate the college campus store.

SIGNING BONUS: \$100,000 (An increase from \$50,000)

Barnes & Noble College will provide a one-time \$100,000 signing bonus upon implementation of First Day® Complete to be used at the discretion of Truman State University.

ANNUAL DONATION: \$30,000 (An increase from \$15,000)

Barnes & Noble College will offer an annual donation of \$30,000 upon implementation of First Day® Complete to be used at the discretion of Truman State University.

Contribution Category	Estimated Sales with Implementation of First Day Complete	Commission Percents	Anticipated Commission/Return with First Day Complete
Course Materials	\$1,700,000	5%	\$85,000
General Merchandise	\$415,000	14.1 up to \$350K 15.1% over \$350K	\$60,000
Annual Donation		Discretionary Funds	\$30,000
Total Annual Anticipated Commissions/Return			\$175,000

ITEM M Agenda Items for Future Meetings

DESCRIPTION AND BACKGROUND

This item provides a list of projected agenda items for the regular meetings during the following year.

RECOMMENDED ACTION

This is a discussion item only.

ATTACHMENT

List of Projected Agenda Items

LIST OF PROJECTED AGENDA ITEMS Regular Meetings of the Board of Governors

June 2024 Meeting

Participation in campus events

Minutes for the open session of the last meeting

President's report

Academic affairs report

Student affairs report

Financial report

Construction projects report

State capital funds request for the next legislative session

Operating budgets for the next fiscal year

Academic promotion salary policy for next academic year

Dates and agenda items for future meetings

Minutes for the closed session of the last meeting

Personnel actions report

Faculty promotion

Faculty tenure

August 2024 Meeting

Participation in campus events

Minutes for the open session of the last meeting

President's report

Annual enrollment management report

Annual athletics report

Annual staff council report

Academic affairs report

Student services report

Financial report

Construction projects report

Local capital budgets for the current fiscal year

State appropriation request for the next fiscal year

Honorary degree consideration (as needed)

Dates and agenda items for future meetings

Minutes for the closed session of the last meeting

Personnel actions report

Annual general counsel evaluation committee appointments

October 2024 Meeting

Participation in campus events

Annual photograph of board and president

Minutes for the open session of the last meeting

President's report

Academic affairs and/or student services report

Enrollment management report

Audit report

Financial report

(NOTE: Agenda items noted in bold italics are discretionary reports subject to change.)

Construction projects report

Dates and agenda items for future meetings

Minutes for the closed session of the last meeting

Personnel actions report

Annual general counsel evaluation

Annual presidential review committee appointments

December 2024 Meeting

Participation in campus events

Minutes for the open session of the last meeting

President's report

Academic affairs report

Student services report

Financial report

Construction projects report

Housing charges for the next fiscal year

Union agreement renewal (in even-numbered years)

Salary policies for the next calendar year

Selection of board officers for next calendar year

Annual board committee appointments

Annual foundation board appointments

Dates and agenda items for future meetings

Minutes for the closed session of the last meeting

Personnel actions report

Paid leaves of absence for the next fiscal year

Tenure review for faculty members completing their review period at the end of the fall semester

Annual presidential review

February 2025 Meeting

Participation in campus events

Annual photograph of board and president

Recognition of past board chair

Minutes for the open session of the last meeting

President's report

Annual legislative consultant report

Annual student government report

Academic affairs report

Student services report

Financial report

Construction projects report

External audit firm (as contract expires)

Food service contractor (as contracts expire)

Academic calendar (as needed)

Board of governors conflict of interest policy review

Dates and agenda items for future meetings

Minutes for the closed session of the last meeting

Personnel actions report

(NOTE: Agenda items noted in bold italics are discretionary reports subject to change.)

April 2025 Meeting

Participation in campus events

Minutes for the open session of the last meeting

President's report

Annual advancement, foundation board, and alumni board report

Annual faculty senate report

Academic affairs report

Student affairs report

Financial report

Construction projects report

Depositary bank (as contracts expire)

Bookstore contractor (as contracts expire)

Enrollment fees for the next fiscal year

Dates and agenda items for future meetings

Minutes for the closed session of the last meeting

Personnel actions report

Treasurers for the next fiscal year

The following items will be added to the agendas as needed:

University strategic plan reports

Campus master plan reports

Reports from administrative areas

Approval of new or revised policies

Approval of architects and/or engineers for construction projects

Approval of new construction projects over \$100,000

Approval of equipment purchases and leases over \$100,000

Approval of consulting services over \$10,000

Approval of change orders for major changes in construction projects

Approval of real estate acquisitions

Litigation and legal action reports

ITEM N Dates for Future Meetings

DESCRIPTION AND BACKGROUND

It is helpful to schedule, at least tentatively, the dates for board meetings during the following year. The tentatively scheduled dates are subject to change by the Board. Still, the preliminary action permits both Board members and staff to avoid planning other activities on the targeted board meeting dates. In addition to the regularly scheduled meetings, special meetings can be called by the Chair of the Board or by three members. A schedule of calendar events for the next year follows this page.

RECOMMENDED ACTION

BE IT RESOLVED that the next regular meeting of the Board of Governors be scheduled for Saturday, June 15, 2024, on the University campus in Kirksville, Missouri, beginning at 1:00 p.m., with the understanding that the Chair may alter the starting time and place for the meeting by giving due notice of such change; and

BE IT FURTHER RESOLVED that other regular meetings of the Board during the next year be tentatively scheduled for the following dates:

Saturday, August 3, 2024; Friday, October 25, 2024; Saturday, December 7, 2024; Saturday, February 8, 2024; and Saturday, April 5, 2024.

Moved by Seconded by			
		Aye	Nay
Vote:	Burkemper		
	Christofferson		
	Cozette	-	
	Dameron	 	
	Gingrich		
	Lovegreen		

ATTACHMENT

Calendar of Events – April 2024 – April 2025

CALENDAR OF EVENTS April 2024 - April 2025

2024		
April	6	BOARD OF GOVERNORS MEETING
•	6	Foundation Board of Directors Meeting and Foundation Banquet
	18	Student Research Conference
May	4	Kohlenberg Lyceum Series Event: Films and Finger Foods
3	11	Spring Commencement
	27	Memorial Day Holiday
	28	Summer Session Begins
		8
June	15	BOARD OF GOVERNORS MEETING (TENTATIVE DATE)
	19	Juneteenth Holiday
		•
July	4	Independence Day Holiday
o dry	•	maspendence 2 dy 1101 day
August	3	BOARD OF GOVERNORS MEETING (TENTATIVE DATE)
C	14	Fall Semester Begins with Truman Days
	19	Classes Begin
September	2	Labor Day Holiday
•	7	Home Football vs. University of Findlay
	28	Family Day
	28	Home Football vs. Wayne State University
October	10-11	Mid-Term Break (students)
	12	Home Football vs. Missouri University of Science and Technology
	21-26	Homecoming Week
	25	BOARD OF GOVERNORS MEETING (TENTATIVE DATE)
	26	Home Football vs. McKendree University
		ř
November	1-2	Truman Experience Weekend
	2	Home Football vs. Lincoln University
	16	Home Football vs. Southwest Baptist University
	25-29	Thanksgiving Break (students)
	27-29	Thanksgiving Holiday
December	7	BOARD OF GOVERNORS MEETING (TENTATIVE DATE)
	9	Finals Week
	14	Fall Commencement
	23	Energy Conservation Day (campus closed)
	24-26	Winter Holiday
	27	Energy Conservation Day (campus closed)

Calendar of Events - Page 2 April 2024 - April 2025

2025		
January	1	New Year's Day Holiday
	13	Spring Semester begins
	20	Martin Luther King, Jr. Day Holiday
February	8	BOARD OF GOVERNORS MEETING (TENTATIVE DATE)
·	17	Admitted Student Event (Tentative Date)
March	10-14	Spring Break (students)
	21-22	Truman Experience Weekend (Tentative Date)
April	5	BOARD OF GOVERNORS MEETING (TENTATIVE DATE)
•	5	Foundation Board of Directors Meeting and Foundation Banquet (tentative)
	17	Student Research Conference
	21	Term Break (students); Spring Holiday

ITEM O Agenda Items for Closed Session

RECOMMENDED ACTION

BE IT RESOLVED that this meeting be continued in closed session, with closed records and closed votes as permitted by law, for consideration of the following items as authorized by Section 610.021, Revised Statutes of Missouri:

- 1. Approval of minutes for the closed session of the last meeting under Subsection 14 of the statute for "Records which are protected from disclosure by law;"
- 2. Confidential communications with the General Counsel, as defined in Subsection 1 of the statute;
- 3. Individual personnel actions under Subsection 3 of the statute for "Hiring, firing, disciplining or promoting of particular employees by a public governmental body when personal information about the employee is discussed or recorded;" and
- 4. Purchase or sale of real estate under Subsection 2 of the statute for "Leasing, purchase or sale of real estate by a public governmental body where public knowledge of the transaction might adversely affect the legal consideration, therefore.

Moved by Seconded by			N T
		Aye	Nay
Vote:	Burkemper		
	Christofferson		
	Cozette		
	Dameron		
	Gingrich		***************************************
	Lovegreen		