OFFICIAL MINUTES
OF THE
BOARD OF GOVERNORS

Page 1

OPEN SESSION OF MEETING ON JUNE 13, 2015

The Board of Governors for Truman State University met on Saturday, June 13, 2015, at the Mark Twain Boyhood Home and Museum located at 120 North Main Street in Hannibal, Missouri. The meeting was held in the Auditorium located on the second floor, and the open session of the meeting was called to order shortly after 1:00 p.m. by the Chair of the Board of Governors, Jim O'Donnell.

Participating in the meeting were all seven voting members: Sarah Burkemper, Cheryl J. Cozette, Karen Haber, Mike LaBeth, Jim O'Donnell, Susan Plassmeyer and Matthew W. Potter.

Also participating in the meeting were all three non-voting members: David Lee Bonner and Michael A. Zito, the two out-of-state members, and Kelly Kochanski, student representative.

Call to Order and Chair Report

Jim O'Donnell, Chair of the Board of Governors, called the meeting to order and welcomed all in attendance.

Minutes for Open Sessions of Meetings on April 11, 2015 and May 6, 2015

Matthew W. Potter moved the adoption of the following resolution:

BE IT RESOLVED that the minutes for the open sessions of the meetings on April 11, 2015 and May 6, 2015, be approved.

The motion was seconded by Susan Plassmeyer and carried by a unanimous vote of 7 to 0. Jim O'Donnell then declared the motion to be duly adopted.

President's Report

Dr. Troy D. Paino, University President, provided a report on several items of current interest. He shared a selected engagements report summarizing his external and internal relations activities from April 11, 2015 through June 12, 2015. He then provided a brief legislative report, noting within that report that Missouri Governor Jay Nixon signed a bond issue bill on June 5, 2015, which designated \$160 million for higher education including \$9.2 million for Truman's \$14.5 million Baldwin Hall renovation project.

Finance and Auditing Committee Report

Sarah Burkemper, chair of the Finance and Auditing Committee, provided a report on the committee meeting held on June 8, 2015.

Financial Report

Sarah Burkemper provided a review of the financial reports which included a review as of April 30, 2015, of education and general revenues and expenditures and auxiliary systems revenues and expenditures and a review as of April 30, 2015, of the Truman State University Foundation revenues and expenditures.

External Audit Scope Revision

Karen Haber moved the adoption of the following resolution:

WHEREAS, an audit scope change is necessary under the provisions of Office of Management and Budget, Circular A-133, "Audits of States, Local Governments

OFFICIAL MINUTES
OF THE
BOARD OF GOVERNORS

Page 2

OPEN SESSION OF MEETING ON JUNE 13, 2015

and Non-Profit Organizations" that requires additional audit steps for certain federal programs;

NOW, THEREFORE, BE IT RESOLVED that the President of the University be authorized to execute an agreement with RubinBrown LLP of St. Louis, Missouri, for two additional federal funds audits for the period ending June 30, 2015, at the fee amounts listed below:

Federal Funds Audits	<u>Fees*</u>
TRIO Program	\$5,000
National Science Foundation Program	\$5,000

^{*}Plus out-of-pocket additional travel costs not to exceed \$1,200

The motion was seconded by Cheryl J. Cozette and carried by a unanimous vote of 7 to 0. Jim O'Donnell then declared the motion to be duly adopted.

Academic and Student Affairs Committee Report

Cheryl J. Cozette, chair of the Academic and Student Affairs Committee, provided a report on the committee meeting held on June 9, 2015. Governor Cozette then asked Dr. Sue Thomas, Executive Vice President for Academic Affairs and Provost, to provide a brief overview of the report submitted by the Higher Learning Commission (HLC) visiting team in regard to the reaccreditation of the University. Dr. Thomas noted that the report was very positive, noting that all criteria for reaffirmation had been met and no interim monitoring was recommended. Dr. Thomas noted that the final step in the process is for the HLC Institutional Actions Council to reaffirm the visiting team report at their meeting on June 15, 2015.

Budget and Capital Projects Committee Report

Susan Plassmeyer, chair of the Budget and Capital Projects Committee, provided a report on the committee meeting held on June 10, 2015.

Construction Projects Report

Susan Plassmeyer provided an update on construction projects which had been approved by the Board at previous meetings.

Contracts for Construction Projects and Equipment Purchases Report

High Performance Liquid Chromatograph Data System

Susan Plassmeyer reported that one construction project and one equipment purchase totaling \$25,000 to \$100,000 had been approved since the last meeting of the Board:

\$32,526.76

Construction Project	Project Budget \$25,230
1110 South Franklin Abatement and Demolition	Φ23,23U
Equipment Item	Item Cost

OFFICIAL MINUTES
OF THE
BOARD OF GOVERNORS

Page 3

OPEN SESSION OF MEETING ON JUNE 13, 2015

State Capital Improvement and Maintenance Request

Sarah Burkemper moved the adoption of the following resolution:

BE IT RESOLVED that the FY 2017 State Capital Improvement and Maintenance Request, to be submitted to the Coordinating Board for Higher Education and the Office of Administration, be approved and ratified; and

BE IT FURTHER RESOLVED that a copy of the document, which lists total requests of \$106,197,760 for FY 2017 thru FY 2021, be attached to the minutes as an exhibit; and

BE IT FURTHER RESOLVED that the President of the University is authorized to revise costs estimated based on additional input from the Office of Administration and to negotiate the priorities list and requested amount with the legislature, Governor and MDHE staff as appropriate.

The motion was seconded by Karen Haber and carried by a unanimous vote of 7 to 0. Jim O'Donnell then declared the motion to be duly adopted, and the Secretary designated a copy of the document as Exhibit A.

Operating Budgets FY 2016

Matthew W. Potter moved the adoption of the following resolution:

BE IT RESOLVED that the "Operating Budgets for Fiscal Year 2016" be approved and adopted for the 2015-2016 Fiscal Year; and

BE IT FURTHER RESOLVED that the President of the University is authorized to adjust the operating budget should state appropriations levels change; and

BE IT FURTHER RESOLVED that a copy of the document be attached to the minutes as an exhibit.

The motion was seconded by Cheryl J. Cozette and carried by a unanimous vote of 7 to 0. Jim O'Donnell then declared the motion to be duly adopted, and the Secretary designated a copy of the document as Exhibit B.

Salary Policies for FY 2016

Cheryl J. Cozette moved the adoption of the following resolution:

BE IT RESOLVED that the following salary and wage policies for the 2015-2016 Fiscal Year be approved:

- 1) 2015-2016 Policy for Faculty and Exempt Staff Salaries;
- 2) 2015-2016 Policy for Hourly Personnel Wage Rates;
- 3) 2015-2016 Policy for Unit I Wage Rates; and
- 4) 2015-2016 Policy for Off-Campus and Workshop Faculty Salaries; and

OFFICIAL MINUTES
OF THE
BOARD OF GOVERNORS

Page 4

OPEN SESSION OF MEETING ON JUNE 13, 2015

BE IT FURTHER RESOLVED that a copy of the four documents be attached to and made a part of the minutes for this meeting.

The motion was seconded by Karen Haber and carried by a unanimous vote of 7 to 0. Jim O'Donnell then declared the motion to be duly adopted, and the Secretary then designated copies of the documents as Exhibit C.

Board Policy Review Committee Report

Matthew W. Potter, chair of the Board Policy Review Committee, provided a report on the committee meeting held on June 9, 2015.

Resolution Amending Chapter 15 of the Code of Policies of the Board of Governors Pertaining to Procedures for Addressing Sexual Harassment Issues

Matthew W. Potter moved the adoption of the following resolution:

BE IT RESOLVED, that section 15.040.4 of the Code of Policies of the Board of Governors be amended in the manner shown below:

Any verbiage that would be deleted by this Resolution is shown in *[brackets and in bold italics]*. Any verbiage that would be added to this section is shown in *(parenthesis and in bold underlined type)*; and

BE IT FURTHER RESOLVED, that this Resolution will become effective at such time as the President approves and adopts new policies for the disposition of sexual harassment complaints.

15.010. Sexual Harassment. The policy regarding sexual harassment is set forth in the following manner.

15.010.1. Purpose. The University is committed to the advancement of knowledge, to freedom of thought and inquiry, and to the personal, social, and intellectual development of its students. The University has a professional and ethical responsibility to provide a healthy living, learning, and working environment and a climate of academic freedom for all its members—students, faculty, and staff. To foster educational development and promote true academic freedom, the University requires an environment in which no person is intimidated, exploited, or coerced. These goals cannot be attained where sexual harassment exists. This policy is designed to promote behavior that supports personal and social development in an environment that fosters academic performance and intellectual growth. Its purpose is to ensure the academic freedom of everyone while protecting the rights of all.

15.010.2. Definition.

- 1. Sexual harassment is a form of sex discrimination which may violate Title VII of the Civil Rights Act of 1964 (employee rights) or Title IX of the Education Amendments of 1972 (employee and student rights). The following definition adapts the 1980 Equal Employment Opportunity Commission guidelines to the academic setting.
- 2. Unwelcome sexual advances, requests for sexual favors, and other verbal or physical conduct of a sexual nature constitute sexual harassment when:

OFFICIAL MINUTES
OF THE
BOARD OF GOVERNORS

Page 5

OPEN SESSION OF MEETING ON JUNE 13, 2015

- a. Submission is made an express or implied term or condition of employment or status in a class, program, or activity;
- b. Submission to or rejection of the behavior is used to make an employment or educational decision (such as hiring, promotion or grading a course);
- c. The conduct may unreasonably interfere with a person's work or educational performance or creates an intimidating, hostile, or offensive environment for working or learning.
- 3. Both men and women can be sexually harassed. Sexual harassment can occur between equals, but most often occurs in situations where one person has power over another.
- 15.010.3. <u>Coverage</u>. This sexual harassment policy applies to all members of the University community: students, faculty, and staff, in both on-campus and off-campus settings, when involved in University employment, classes, programs, or activities.
- 15.010.4. Procedures. Alleged sexual harassment shall be dealt with through procedures, both formal and informal, to be established by the President of the University. [A Sexual Harassment Board to conduct hearings on alleged violations shall be included in the formal procedure. The procedures also shall include an appeal process with the President of the University to decide the final appeal and to act on behalf of the Board of Governors.] (The procedures established by the President shall include provisions for hearings and appeals.)
- 15.010.5. <u>Sanctions</u>. Violations of this policy on sexual harassment shall be subject to a variety of sanctions, including formal reprimand, reassignment, probation, suspension, or dismissal.
- 15.010.6. Retaliation Prohibited. Retaliatory action of any kind against any individual as a result of a person's attempt to seek redress under the applicable procedures dealing with sexual harassment is prohibited. Retaliatory action shall be regarded as a separate and distinct cause for complaint under this policy and any other applicable policies.
- 15.010.7. <u>Malicious Complaints</u>. If it is determined that a report or complaint of sexual harassment is totally without foundation, and if there is evidence of malicious intent, the unfounded report or complaint shall be a violation of this policy, and the reporter or complainant shall be subject to disciplinary action under this policy and any other applicable policies.
- 15.010.8. <u>Prevention</u>. The best tool for eliminating sexual harassment is prevention. This sexual harassment policy seeks to emphasize the need for, first, prevention and second, elimination of offending behaviors rather than only response to crises and punishment. The keys to successful prevention are campus-wide education and wide dissemination of information on the University's policies and procedures as well as the nature of sexual harassment.
- 15.010.9. General Responsibility. Preventing sexual harassment is the responsibility of all members of the campus community. Students, faculty, and staff should educate themselves about the range of behavior included within the definition and should become sensitive to the potential impact of various actions, however intended, on others. All members of the campus community should become informed about their rights and responsibilities.

15.010.10. Specific Responsibility.

1. All supervisory personnel of the University are responsible for understanding and upholding this policy on sexual harassment. The President of the University shall be responsible for the

OFFICIAL MINUTES
OF THE
BOARD OF GOVERNORS

Page 6

OPEN SESSION OF MEETING ON JUNE 13, 2015

implementation of campus-wide educational programs on prevention of sexual harassment, as well as informal and formal means of dealing with alleged sexual harassment.

- 2. EEOC guidelines stipulate that:
 - An employer should take all steps necessary to prevent sexual harassment from occurring, such as affirmatively raising the subject, expressing strong disapproval, developing appropriate sanctions, informing employees of their right to raise the issue of harassment under Title VII, and developing methods to sensitize all concerned.
- 3. While all members of the campus community should work to eliminate prohibited behaviors from their own actions and to create an environment free of sexual harassment and intimidation, academic deans, supervisors, and administrators have a special responsibility for preventing and/or responding to instances of sexual harassment.

The motion was seconded by Susan Plassmeyer and carried by a unanimous vote of 7 to 0. Jim O'Donnell then declared the motion to be duly adopted.

Agenda Items for Future Meetings

The Board reviewed a list of proposed agenda items for the regular meetings during the next year.

Dates for Future Meetings

Sarah Burkemper moved the adoption of the following resolution:

BE IT RESOLVED that the next regular meeting of the Board of Governors be scheduled for Saturday, August 1, 2015, on the University campus in Kirksville, Missouri, beginning at 1:00 p.m., with the understanding that the Chair may alter the starting time and/or place for the meeting by giving due notice of such change; and

BE IT FURTHER RESOLVED that other regular meetings of the Board during the next year be tentatively scheduled for the following dates:

Friday, October 9, 2015; Saturday, December 5, 2015; Saturday, February 6, 2016; Saturday, April 9, 2016; and Saturday, June 11, 2016.

The motion was seconded by Mike LaBeth and carried by a unanimous vote of 7 to 0. Jim O'Donnell then declared the motion to be duly adopted.

Agenda Items for Closed Session

Mike LaBeth moved the adoption of the following resolution:

BE IT RESOLVED that this meeting be continued in closed session, with closed records and closed votes as permitted by law, for consideration of the following items as authorized by Section 610.021, Revised Statutes of Missouri:

OFFICIAL MINUTES OF THE BOARD OF GOVERNORS

Page 7

OPEN SESSION OF MEETING ON JUNE 13, 2015

- 1. Approval of minutes for the closed session of the last meeting under Subsection 14 of the statute for "Records which are protected from disclosure by law";
- 2. Individual personnel actions under Subsection 3 of the statute for "Hiring, firing, disciplining or promoting of particular employees by a public governmental body when personal information about the employee is discussed or recorded";
- 3. Confidential communications with the General Counsel; and

BE IT FURTHER RESOLVED that if any business not covered by the stated reasons for the closed session is raised during the closed session, then this meeting shall be reopened to the public and an announcement about a resumption of the open session shall be made in the hallway outside of the meeting room.

The motion was seconded by Sarah Burkemper and carried by a unanimous vote of 7 to 0. Jim O'Donnell then declared the motion to be duly adopted.

The closed session of the meeting began shortly after 2:00 p.m.

Mike LaBeth

Secretary/of the Board of Governors

I hereby certify that the foregoing minutes were approved by the Board of Governors on the 1st day of August, 2015.

Jim O'Donnell

Chair of the Board of Governors

ITEM F.3 State Capital Improvement and Maintenance Request



DESCRIPTION AND BACKGROUND

Capital funds requests are submitted to the Coordinating Board for Higher Education and the Division of Design and Construction, Office of Administration. The state has asked for all institutions and agencies to develop priority lists for the next five years, or Fiscal Year 2017 through Fiscal Year 2021.

For FY 2017 to FY 2021, the requested funds are in the following broad categories:

 Repair and Renovation
 \$ 95,123,840

 New Construction
 \$ 11,073,920

 \$106,197,760

1. McClain Hall Project, FY 2017

This renovation project will complete the cycle of academic building updates which began with Violette Hall in 1995. It is designed to update McClain Hall (39 years old) to meet current building standards and also provide renovated spaces for academic and administrative needs. Major changes will include the heating and air conditioning systems, lighting and related mechanical systems.

As part of the project the open bridge connecting Baldwin and McClain would be replaced with a structure linking the buildings at three levels. Academic departments benefiting from this project include History, Political Science, Economics, and Philosophy and Religion. Administrative offices would also be reconfigured to meet current needs.

2. Pershing Phase 2, FY 2017

This request would provide funding for the portions of the Pershing renovation project which were deleted when state funds were withheld. It includes an allowance for redesign and inflation in construction costs.

3. Emergency Electrical Backup System, FY 2017

The emergency electrical backup system would provide electrical power to campus in the event of a natural disaster, terrorist act and other emergencies. Truman currently houses over 2,600 of its 6,000 students on campus. Current backup power sources are very minimal and only provide basic lighting for emergency exits, elevators, and fire pumps. Heating, cooling, refrigeration, computer systems, food preparation equipment, and other critical systems would be unable to support the over 6,000 students and nearly 1,000 faculty and support staff. Emergency electrical power would also not be available to support the three emergency shelters located on campus that support the University, City of Kirksville, and Adair County. This project involves the construction of a building to house equipment and purchase of three diesel generators and necessary switch gear to support the majority of campus buildings especially maintaining heating or cooling for main buildings to include living areas, food services areas, and designated emergency shelter areas.

4. <u>Central Energy Monitoring System/Steam Distribution and Condensate Loop, FY 2018</u>
The central plant would be equipped to monitor and balance HVAC loads campus wide. Benefits include energy conservation and better teaching and learning conditions in various buildings.
Replacement of the steam distribution and condensate return loop would result in energy and cost savings, as the current system loses over 45% of its steam as it is distributed to various buildings.

5. Power Systems Infrastructure, FY 2018

Much of the campus power and utility infrastructure dates from the period of rapid campus expansion in the 1960s. The current electrical substation is at capacity, and as a result, several major buildings have been removed from the campus grid. This project would implement plans identified in the utility master plan to upgrade the steam, chilled water and electrical service on campus.

6. Pickler Memorial Library, FY 2018

Renovation of Pickler Memorial Library is needed to meet evolving technology. By 2018 it will be 29 years since the major addition was constructed. It will be necessary to remodel the facility to meet current standards such as lighting and HVAC controls and make modifications to adapt to new technologies and instructional delivery patterns.

7. Violette Hall Project, FY 2019

Renovation of Violette Hall is needed to meet changing instructional needs and update the technological infrastructure as well as the HVAC systems in the building. This structure houses the School of Business as well as the Department of Education and the Departments of Mathematics, Statistics, and Computer Science. By 2019 it will be 26 years since the building was last renovated.

8. Kirk Building Project, FY 2019

The Kirk Building Project would provide funds for a major renovation of this structure. Kirk Building would house offices and classrooms with an emphasis on student support services as it is adjacent to the largest concentration of student residence halls. Building was constructed in 1922 and has not had a major renovation.

9. <u>Maintenance/Central Receiving Facility, FY 2020</u>

New maintenance shops, garages for vehicles and a central receiving facility would be considered the ninth project on the priority list. Existing facilities to be replaced include a former implement dealer site which is approximately 45 years old. Currently, Truman has no central receiving facility.

10. Barnett Hall Project, FY 2021

Renovation of Barnett Hall will be due based on a 20-year cycle. This will include updates to meet instructional needs, technology infrastructure, and HVAC systems. This structure houses five academic departments.

FY 2017 State Capital Improvement and Maintenance Request

Project/Facility	Category	Priority	Request	Fiscal Year
McClain Hall	RR	1	\$ 24,900,000	2017
Pershing Phase 2	RR	2	\$ 13,667,680	2017
Emergency Electrical Backup System	N	3	\$ 4,094,480	2017
Central Energy Monitor/Steam Loop	RR	4	\$ 5,073,120	2018
Power Systems Infrastructure	RR	5	\$ 16,638,960	2018
Pickler Memorial Library	RR	6	\$ 8,233,680	2018
Violette Hall Project	RR	8	\$ 7,030,400	2019
Kirk Building	RR	7	\$ 12,480,000	2019
Maintenance/Central Receiving Facility	N	9	\$ 6,979,440	2020
Barnett Hall Project	RR	10	\$ 7,100,000	2021
		TOTAL	\$106.197.760	

RR = Repair and Renovation
N = New Construction

NOTE: The Office of Administration has not provided construction inflation rates for FY 2017 requests at this date. Projects have been increased by 4% from FY 2016 estimates, but may be adjusted if guidance is received from the Office of Administration.

RECOMMENDED ACTION

BE IT RESOLVED that the FY 2017 State Capital Improvement and Maintenance Request, to be submitted to the Coordinating Board for Higher Education and the Office of Administration, be approved and ratified; and

BE IT FURTHER RESOLVED that a copy of the document, which lists total requests of \$106,197,760 for FY 2017 thru FY 2021, be attached to the minutes as an exhibit; and

BE IT FURTHER RESOLVED that the President of the University is authorized to revise costs estimated based on additional input from the Office of Administration and to negotiate the priorities list and requested amount with the legislature, Governor and MDHE staff as appropriate.

Moved by			
Seconded by			
Vote:	Aye		
	Nay		



OPERATING BUDGETS FOR FISCAL YEAR 2016

FY 2016 BUDGET DOCUMENTS

A.	Th	e FY 2016 Education and General Budget	Page
	1.	Executive Summary	1
	2.	General Budget Priorities	1
	3.	Revenue Assumptions	2
	4.	Planned Expenditures	5
	5.	FY 2016 Education and General Revenue by Category	10
	6.	FY 2016 Education and General Expenditures by Category	14
В.	Th	ne FY 2016 Auxiliary Budget	
	1.	Executive Summary	19
	2.	General Budget Priorities	19
	3.	Revenue Assumptions	19
	4.	Planned Expenditures	20
	5.	FY 2016 Auxiliary Revenue by Category	23
	6.	FY 2016 Auxiliary Expenditures by Area	25
C.	Th	ne FY 2016 Restricted Funds Budget	
	1.	Executive Summary	27
	2.	Projected Restricted Revenues and Expenditures	27
	3.	FY 2016 Estimated Restricted Revenue and Expenditures	30
D.	Co	ombined Operating Budget Summary	
	1.	Operating Budgets	32
	2.	Revenue Sources	33

FISCAL YEAR 2016 EDUCATION AND GENERAL BUDGET NARRATIVE

Executive Summary

The Education and General (E&G) Budget is the operating budget which supports the primary functions of the University including instruction, research, public service, and the various support areas. It is funded by state appropriations, student fees, and other miscellaneous sources. The budget has been developed with the General Assembly recommendation as the appropriation which includes a 1.2 percent increase, with reserves to cover potential withholding. Tuition for 2015-2016 was increased slightly, several student approved fees increased, and enrollment for FY 2016 is projected to decline. The overall result is a projected increase in revenue and expenditures compared to the FY 2015 budget.

General Budget Priorities

Functional areas of the University were asked to develop budget requests for FY 2016 based on projected enrollment and state funding and were also asked to identify functions or areas where reallocations could occur. State revenue for FY 2016 is projected to be within overall budgeted amounts. However, due to previous mid-year withholdings Truman's budget was developed to continue a reserve to handle a possible withholding of state funds of up to five percent of the appropriation. In addition, resources have been allocated to cover the following critical areas:

- Funds to cover increased property and medical insurance rates
- Funds to cover projected utility costs
- Funds for modest salary adjustments

The proposed budget continues Truman's focus on the academic and student-support areas. Funds have been allocated within the academic budget to create budgets which align with the key areas which support the mission. Resources have also been allocated to several budget areas to insure that services are continued which directly support student recruitment, retention, and learning.

Revenue Assumptions

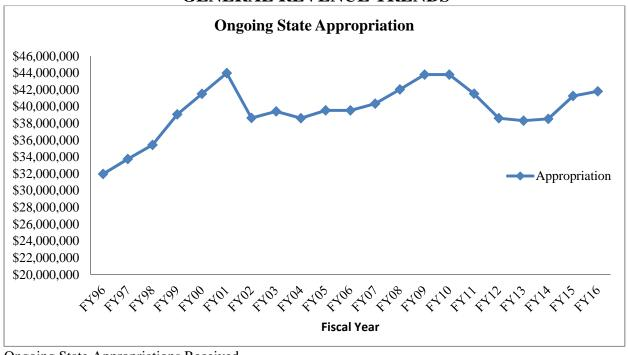
General Revenue

The base general revenue appropriation for Truman from the State of Missouri approved by the General Assembly is 1.2% above FY 2015. Total funds appropriated from general revenue and lottery proceeds for FY 2016 are \$43,110,124. Historically, the Governor withholds at least three percent of these funds as a contingency. For Fiscal Year 2016 this requires a reserve of \$1,293,304 for the standard withholding. Table 1 provides a snapshot of total state revenue trends for FY 1996 through FY 2016 and reflects the actual funds received after all state withholding actions, including those beyond the 3% level. A comparison of initial appropriations and state funds received after withholding for FY99-FY16 is found on Table 2. Expected state support for the FY 2016 is roughly equal to the FY 2000 level.

Enrollment Fees and Other Income

The Fall 2015 enrollment is projected for budget purposes at approximately 5,415 full-time equivalent students. This is lower than actual enrollment for Fall 2014. Spring 2016 enrollment is projected at the historical average of 93 percent of the fall semester total. Tuition and required fees were increased for undergraduate Missouri students by 0.8% and increased for non-resident and graduate students by 1.6% for 2015-2016. A sustainability fee was added and the athletic fee was increased, and this income is reflected in the budget. Sources of income in addition to enrollment fees include special fees, fines, charges for services, and interest income. Due to continued low interest rates on invested funds, the interest income available in FY 2016 is projected to be comparable to FY 2015.

Table 1
GENERAL REVENUE TRENDS



Ongoing State Appropriations Received

Fiscal Year	Appropriation	% Change
FY96	\$31,979,820	8.7%
FY97	\$33,757,552	5.6%
FY98	\$35,437,909	4.7%
FY99	\$39,072,485	10.3%
FY00	\$41,522,860	6.2%
FY01	\$43,987,383	5.6%
FY02	\$38,640,023	-12.2%
FY03	\$39,427,733	2.0%
FY04	\$38,619,423	-2.1%
FY05	\$39,545,109	2.4%
FY06	\$39,545,109	0.0%
FY07	\$40,346,396	2.0%
FY08	\$42,040,945	4.2%
FY09	\$43,806,665	4.2%
FY10	\$43,806,665	0.0%
FY11	\$41,526,613	-5.2%
FY12	\$38,619,750	-7.0%
FY13	\$38,325,596	-0.8%
FY14	\$38,542,604	0.6%
FY15	\$41,262,248	7.1%
FY16*	\$41,816,820	1.3%

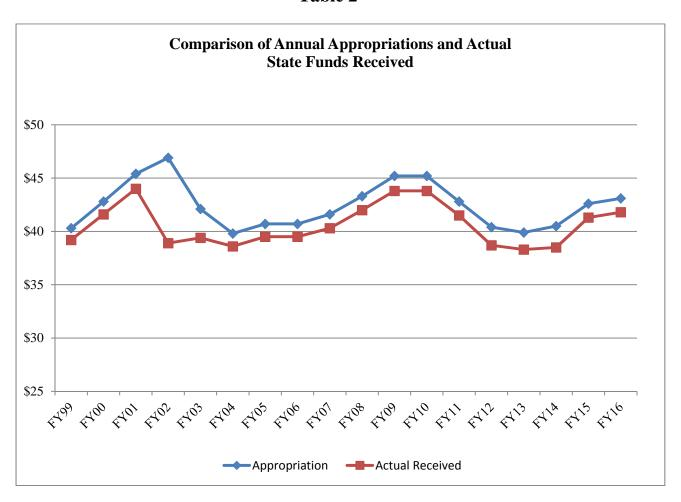
*Projected

Note: This table excludes funds appropriated but withheld and one-time funds.

For FY 10, one-time federal funds of \$756,339 are excluded.

For FY 16, the standard 3% withholding is assumed.

Table 2



	<u>FY99</u>	<u>FY00</u>	<u>FY01</u>	<u>FY02</u>	<u>FY03</u>	<u>FY04</u>	<u>FY05</u>	<u>FY06</u>	<u>FY07</u>	<u>FY08</u>	<u>FY09</u>	<u>FY10</u>	<u>FY11</u>	<u>FY12</u>	<u>FY13</u>	<u>FY14</u>	<u>FY15</u>	<u>FY16</u>
Appropriation	40.3	42.8	45.4	46.9	42.1	39.8	40.7	40.7	41.6	43.3	45.2	45.2	42.8	40.4	39.9	40.5	42.6	43.1
Actual Received	39.2	41.6	44.0	38.9	39.4	38.6	39.5	39.5	40.3	42.0	43.8	43.8	41.5	38.7	38.3	38.5	41.3	41.8

 $FY10\ excludes\ one-time\ federal\ fund\ designated\ for\ Caring\ for\ Missourians.$

FY16 is projected based on the standard 3% withholding.

Planned Expenditures

Personal Services

A major portion of the operating budget is utilized for salaries and fringe benefits. For FY 2016, Truman is budgeting \$56.6 million in this category, or 59% of the total Education and General budget. This includes funds for faculty and staff salaries, student employment, and fringe benefits such as retirement, medical insurance, and social security. The breakdown for Personal Services is as follows.

Salaries	\$37,803,949
Fringe Benefits	\$15,474,484
Student Employment	\$ 3,365,320
Total	\$56,643,753

Within the FY 2016 budget, several positions were eliminated through attrition or retirements and others were added to meet current needs. These positions are evenly balanced between faculty and staff.

Operations and Equipment

The following provides a brief summary of operations and equipment trends by major segments of the campus.

1. <u>Academic Affairs.</u> Operations funds have been allocated to meet needs in instruction, research and public service areas. A total of over \$3 million dollars in operations is budgeted in core areas including the academic departments.

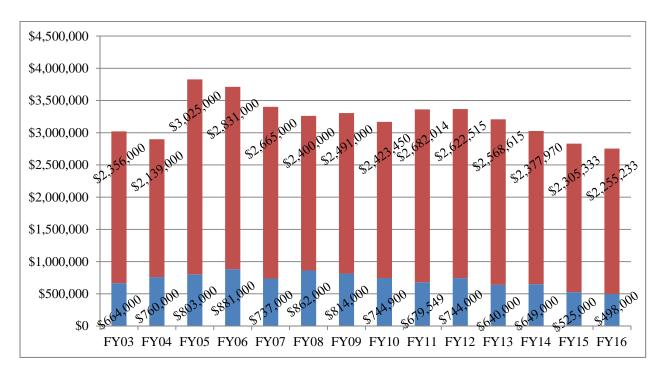
Equipment for instructional use will be budgeted slightly below the FY 2015 level as many items previously categorized as equipment no longer meet the cost threshold. This academic equipment is in addition to the campus technology funds. Table 3 outlines academic and research equipment budgets for FY 2003-FY 2016 and shows the asset renewal rate for these areas. Research funding totals nearly \$700,000 for FY 2016, with most of the funds in the operations and equipment categories.

A continuing priority is the maintenance of the academic holdings of Pickler Memorial Library. Because cost increases for periodicals have exceeded inflation, it has been necessary to reallocate funds to cover periodicals and provide a modest acquisition budget for books. The library budget for FY 2015 was increased due to a new technology fee and this funding is continued in the FY 2016 budget.

- 2. Student Services. Operating and equipment budgets in the Student Services category have been allocated to meet priorities in various areas. The offices and functions in this category within the Education and General budget include Registrar, Financial Aid, International Students, Multicultural Affairs, Admission, Athletics, Health Clinic, and Counseling. Nearly \$3 million is budgeted for equipment and operations in the student services category. This includes the funds generated by the student athletic fee. Additional Student Services areas including Residential Living, the Student Union, and Recreation Center are funded in the Auxiliary Budget and are not included here.
- 3. Computing and Technology. The FY 2016 operating budget continues significant allocations for computing and technology. A total of \$3.7 million is budgeted for technology services which include staff, operations, equipment and maintenance of existing systems and networks with over 2,000 laptop and desktop workstations on campus, and a network with 8,800 ports. Continued technology investment is necessary to remain competitive. For 2015-2016, technology areas are budgeted at 3.9 percent of the institutional total. It should be noted that decreases in prices for personal computers and bulk purchase arrangements have resulted in a shift in the technology budget from equipment to the operations category.
- 4. Maintenance and Repair Fund. The General Assembly has provided designated appropriations from General Revenue to handle campus maintenance and repair. These funds were added to the base appropriation for each campus with the intention to meet needs such as renovations, roof replacements and upgrades to heating and air conditioning systems. For FY 2016, a total of \$1,360,875 is budgeted for maintenance and repair. Table 4 outlines trends in the Maintenance & Repair budget for FY 2005-FY 2016.

- 5. <u>Utilities</u>. Due to increases in utility costs and increased demand, utility budgets have been increased in recent years. Utility rates are projected to continue to increase in FY 2016, and the total budget in this category has been increased to provide an allowance for rate increases and the potential for severe weather. Total funds budgeted for utilities, including operation of the central power plant, are \$3.5 million. The Auxiliary Budget includes additional funds to cover utilities in those facilities.
- 6. <u>Institutional Support</u>. This area includes many administrative functions such as the Business Office, Alumni/Advancement, Public Relations, President's Office and other support areas. The combined operations and equipment total for this category is almost \$2.3 million, which includes funds transferred from the Foundation to support advancement and fundraising efforts.
- 7. <u>Scholarships</u>. For FY 2016, funds for scholarships have increased to cover projected expenditures for institutionally funded academic and athletic grants.
- 8. <u>Student Employment</u>. Student employment budgets have been increased to assist students and supplement staff in some areas. Funds allocated for student employment in the Education and General Budget total over \$3.3 million, a small increase from FY 2015.

Table 3
Academic & Research Equipment Budgets

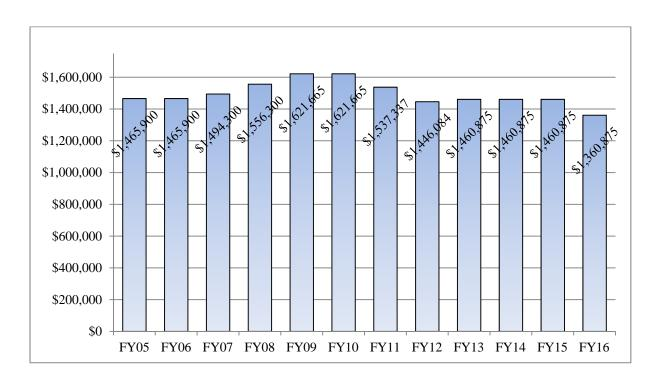


(000's omitted)

	FY03	FY04	FY05	FY06	FY07	FY08	FY09	FY10	FY11	FY12	FY13	FY14	FY15	FY16
Equipment Budget	2,356	2,139	3,025	2,831	2,665	2,400	2,491	2,423	2,682	2,622	2,568	2,378	2,305	2,255
Actual \$ Available	664	760	803	881	737	862	814	744	679	744	640	649	525	498

Note: Equipment budgets include significant amounts designated to cover the 3% withholding in state funds and contingency amounts including the 5% reserve. The plan is to focus these funds on academic purchases should they be released during the fiscal year. This chart shows the portion of annual equipment budgets actually available for academic and research purchases. It should be noted that changes in definitions or the threshold price for equipment have reduced this budget significantly in recent years.

Table 4
Maintenance & Repair Budget



	<u>FY05</u>	<u>FY06</u>	<u>FY07</u>	<u>FY08</u>	<u>FY09</u>	<u>FY10</u>	<u>FY11</u>	<u>FY12</u>	<u>FY13</u>	<u>FY14</u>	<u>FY15</u>	<u>FY16</u>
Operating M&R	1,465,900	1,465,900	1,494,300	1,556,300	1,621,665	1,621,665	1,537,337	1,446,084	1,460,875	1,460,875	1,460,875	1,360,875

FY 2016 EDUCATION AND GENERAL REVENUE BY CATEGORY

The page that follows provides a summary of projected revenue for FY 2016 in several major categories. General Revenue, or state funds, provides 45.2% of the proposed budget.

Board policy calls for net tuition income not to exceed a target of 35 percent of the total budget. This policy has specific guidelines regarding the calculation which allow for the omission of designated or restricted fees. The policy also compensates for budgeted student aid.

Page 12 of this section provides the detail for the calculation to determine adherence to the policy for FY 2016. The portion of the adjusted budget supported by student tuition is 29.0% and, therefore, is within the policy.

Table 5 illustrates budgeted sources of funds for FY 2016. Trends in recent years include reductions in state funding, increases in student fees, and more revenues from other miscellaneous sources. As a result, state support now accounts for less than 50% of budgeted Education and General revenues.

EDUCATION AND GENERAL FY 2016 REVENUE BY CATEGORY

General Revenue \$43,110,124

This represents the entire amount appropriated by the General Assembly. A contingency budget of \$1,293,304 has been established for the traditional 3% withholding by the Governor. In recent years only a small portion of the 3% withholding has been released, and no funds are expected to be released in FY 2016.

Student Tuition and Enrollment Fees

\$49,600,000

FY 2016 enrollment income for budget purposes is based upon lower student enrollment. Spring semester enrollment is based on a 93% retention rate. Missouri students are assumed to make up 73% of the total enrollment; graduate enrollment is expected to be stable; and summer enrollment is projected at the 2015 summer level. This category also includes fees for off-campus courses, the athletic fee, study abroad programs, and special enrollment fees.

Other Local Income and Transfers

\$ 2,591,876

This includes various revenue sources: investments, athletic gate receipts, sales and services of educational activities (such as summer camps), rollover from FY 2015, indirect costs from grants and other miscellaneous sources. Transfers from Auxiliary sources and the Foundation are also included here.

GRAND TOTAL ALL SOURCES

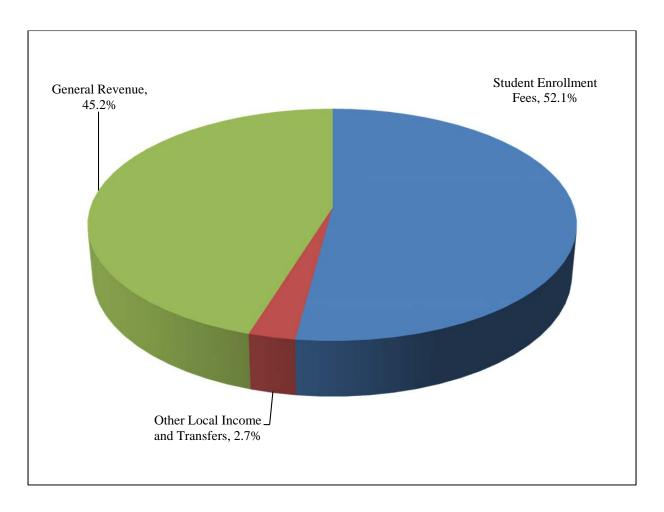
\$95,302,000

SEGREGATION OF ON-CAMPUS FEE INCOME FOR FY 2016 IS AS FOLLOWS:

	Total Fee Income	Undesignated & Unrestricted
Enrollment Fees	medite.	47,476,000
Less Restricted/Designated		
Student Union	-1,116,000	
"out-of-state"		
Missouri taxpayer discount	-290,000	
Recreation Center	-1,280,000	
Truman Week Fee	-490,000	
Joseph Baldwin Academy	-395,000	
Student Health Center Fee	-289,000	
Student Activity Fee	-485,000	
Athletic Fee	-620,000	
Technology Fee	-180,000	
Student Sustainability Fee	-53,500	
Total designated/restricted funds	-5,198,500	
Total unrestricted funds The percentage calculation is shown as follows:		42,277,500
Undesignated and unrestricted fees (above)		42,277,500
1. Ondesignated and unrestricted rees (above)		42,211,300
2. Less Academic Scholarships, Experienceships ar	nd Athletic Grants in Aid	-20,612,804
NET TUITION		21,664,696
Total Education and General Budget		95,302,000
2. Less Academic Scholarships, Experienceships an	nd Athletic Grants in Aid	-20,612,804
ADJUSTED E&G TOTAL		74,689,196
NET TUITION AS A PERCENTAGE OF ADJUST	ED E&G	29.0%

NOTE: Includes projected on-campus student fee income and excludes off-campus courses and study abroad program fees.

Table 5
FY 2016 BUDGETED REVENUE



FY 2016 PLANNED EXPENDITURES BY CATEGORY

The Missouri Coordinating Board for Higher Education and Office of Administration have developed a budget reporting structure which follows the NCHEMS model and federal financial reporting standards for higher education. The broad budget categories and totals for FY 2016 are as follows:

<u>Instruction</u> \$42,094,257

This includes all expenditures such as faculty salaries, operating funds and equipment which support instructional activities.

Research \$ 691,350

Activity organized to produce research outcomes is included in this category. Internal research grants, research equipment, and undergraduate research stipends are in this budget.

Public Service \$ 108,457

Non-instructional services beneficial to external groups are included in public services. Summer camps and matching funds for Upward Bound and similar programs are budgeted here.

Academic Support \$ 5,100,062

The Library and academic administration are in this category. Expenses for operation of the library represent over one-half of this budget.

Student Services \$ 8,832,540

This includes areas such as student services administration, counseling services, admissions and records, intercollegiate athletics, health services, and testing services.

Institutional Support \$ 7,615,259

Support areas including fiscal operations, alumni and public relations, and general administration are in this category.

Physical Plant \$ 8,846,396

General physical plant operations, including maintenance, grounds and custodial, and public safety are in this category. Funds for fuel and utilities are also included here.

Maintenance and Repairs

\$ 1,360,875

Funds designated for campus building repairs and preventive maintenance are in this category.

<u>Student Aid</u> \$20,612,804

Student scholarships, experienceships and athletic aid are included here.

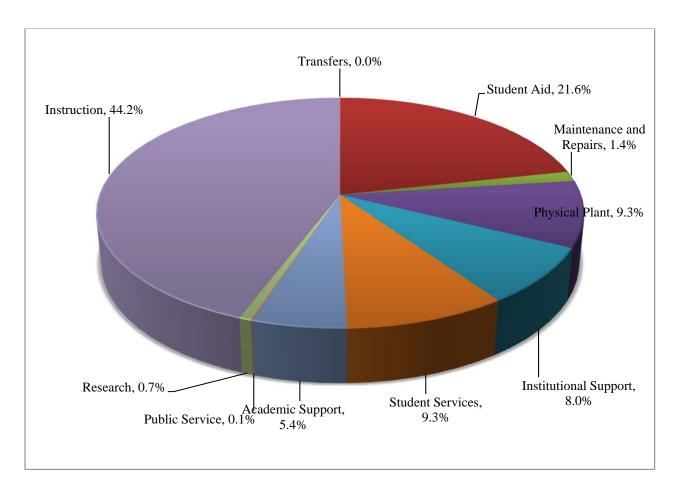
Transfers \$ 40,000

Mandatory transfers for federal aid programs (Perkins and SEOG) comprise this budget.

TOTAL \$95,302,000

Note: Several significant changes in categories have been made to match the 2006 Uniform Financial Reporting Manual developed by the Coordinating Board for Higher Education as well as the most recent National Association of College and University Business Officers guidance regarding classification of various functional areas.





FY 2016 EDUCATION AND GENERAL EXPENDITURES BY CATEGORY

	Personal Service	Equipment	Operations	Total
Instruction	36,528,756	1,902,658	3,662,843	42,094,257
Research	107,750	300,000	283,600	691,350
Public Service	48,529	0	59,928	108,457
SUBTOTAL	36,685,035	2,202,658	4,006,371	42,894,064
Academic Support	3,286,360	52,575	1,761,127	5,100,062
Student Services	5,610,676	22,125	3,199,739	8,832,540
Institutional Support	5,274,752	113,445	2,227,062	7,615,259
Physical Plant	3,936,930	179,500	4,729,966	8,846,396
Maintenance & Repairs	0	0	1,360,875	1,360,875
Student Aid	1,850,000	0	18,762,804	20,612,804
Transfers	0	0	40,000	40,000
TOTALS	56,643,753	2,570,303	36,087,944	95,302,000

Note: Several significant changes in categories have been made to match the 2006 Uniform Financial Reporting Manual developed by the Coordinating Board for Higher Education as well as the most recent National Association of College and University Business Officers guidance regarding classification of various functional areas.

COMPARISON OF EDUCATION AND GENERAL BUDGET BY CATEGORY FY 2009 – FY 2016

	FY 2009	FY 2010	FY 2011	FY 2012	FY 2013	FY 2014	FY 2015	FY 2016	Change 15-16
Personal Services	53,942,855	53,418,859	52,039,986	52,548,445	52,886,984	54,834,643	56,866,257	56,643,753	-0.4%
Equipment	2,819,415	3,527,989,	3,000,714	2,941,815	3,074,615	2,844,715	2,635,965	2,570,303	-2.5%
Operations	35,743,584	36,312,919	35,759,207	34,193,635	35,252,011	35,155,492	35,155,788	36,087,944	2.7%
TOTAL	92,505,854	93,259,767	90,799,907	89,683,895	91,213,610	92,770,780	94,658,000	95,302,000	0.6%

Notes: Equipment category includes funds to cover 3% state withholding and other major contingency accounts. Due to reclassification of equipment under GASB year-to-year comparisons may not be valid. In FY08, the non-salary portion of the Experienceships (scholarship work requirement) was shifted from Personal Service to Operations. FY10 equipment includes one-time federal funds (\$756,339) designated for Caring for Missourians.

FISCAL YEAR 2016 AUXILIARY BUDGET NARRATIVE

Executive Summary

Revenue from combined auxiliary operations is projected to decrease in FY 2016. This estimate is based on the number housed in the residence halls as well as budgets which are tied to student enrollment such as the Student Union and Recreation Center. Occupancy levels in the residence halls are budgeted based on a decrease from actual for 2015. The rates charged to students for residence halls including room and board were increased by an average of 3.0% for the 2015-16 academic year.

Modest decreases in operating and equipment budgets have been recommended for 2015-2016. For FY 2016, only minor staffing changes are recommended in auxiliary areas. The major changes in the Auxiliary Budget for FY 2016 include the reallocation of funds to cover projected utility costs as well as the fringe benefit cost increases for retirement and insurance. Savings were realized with the refinancing of bonds in 2015 and this is reflected in the operating budgets for FY 2016.

General Budget Priorities

This budget was prepared to meet priorities such as improving services to students, and activities which will provide more efficient operations. Asset renewal is also important in the auxiliary area, particularly in the residence halls and Student Union Building. The budget for auxiliary operations must be balanced and also meet bond payment requirements.

Revenue Assumptions

1. Residence Halls. Room and board rates were raised by an average of 3.0% for FY 2016. A student living in a typical two-person room will pay \$8,480 for the 2015-2016 academic year. Based upon an occupancy rate of 2,500 for the fall semester and 93 percent returning for the spring semester, revenue from residence halls and apartments is projected at \$19,455,000.

- 2. Other Residence Hall Income. Income from off-campus students who dine in the halls and from rentals, commissions, and similar sources is projected at \$610,000 for FY 2016. Additional revenue sources include interest income and miscellaneous fees which should generate approximately \$775,000.
- 3. Student Union. The Student Union is primarily funded by a transfer from enrollment income to this budget at a rate of \$95 per full-time equivalent student per semester. This fee was established to build, maintain and cover debt service for the Student Union. The Student Activity Fee helps fund the Center for Student Involvement, which is housed in the Student Union. Additional income sources include room rentals, bookstore, and food service commission. Total revenue for the Student Union Building is projected at \$1,350,000.
- 4. Recreation Center. Major expenses for the Recreation Center include personnel, operations and debt service. A designated fee of \$111 per semester per full-time equivalent student is included in enrollment fees. In June 2010 the bonds were paid with recreation center reserves and internal borrowing from the Education and General reserves. This results in lower payments to retire the debt. Total revenue for FY 2016 is projected at \$1,225,000 for the Recreation Center.
- 5. <u>Service Departments.</u> Revenue from auxiliary service departments including Printing Services and the University Press is projected at \$682,000 for FY 2016.

Planned Expenditures

A significant portion of the Auxiliary Budget is utilized to operate the residence halls. Staff includes the Residential Living Office, hall directors, housekeepers, and physical plant employees assigned to these non-academic areas. Table 7 outlines Auxiliary Budget equipment trends for FY 1997-FY 2016 and illustrates the emphasis on asset renewal in these areas.

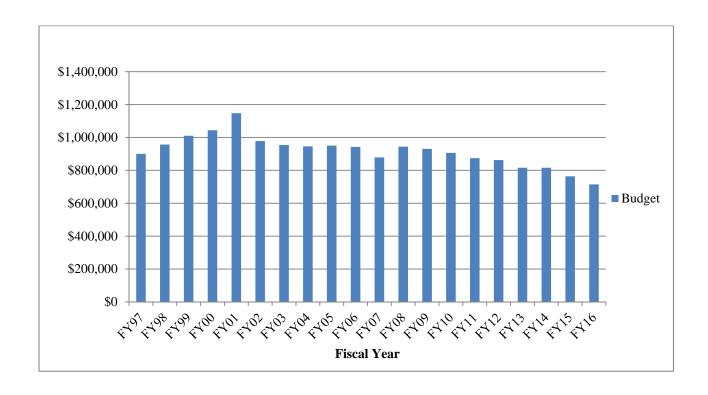
Operating funds for Residential Living include utilities, repairs and renovations, and food service contracts. Funds are included for furniture replacements and general repairs to the facilities. Food service costs will increase to cover increased costs as agreed to in the food

service contract, which is the largest single component of this budget. Utility rates are projected to increase in 2015-2016 from the current year actual expenditures and the budget has been adjusted to compensate for this. A major portion of the Residential Living operating budget is the \$3,624,131 set aside for bond repayments.

On a smaller scale, the Student Union Building budget also covers personnel, operating costs such as utilities, and funds for replacement and repair of the equipment. Funds are also included to cover general maintenance of this building and funds have been increased for student employment. This budget includes \$315,102 for bond repayments.

The Recreation Center budget is continued at a level comparable to the previous year. This will provide for continued staffing and operations funds to meet the usage of this facility. Utility costs are a major component in the operating budget for this area, and the student employment budget has been increased. An equipment budget is also provided to replace and update items as needed. Funds are also budgeted for future equipment and renovation to this facility.

Table 7
Auxiliary Equipment Budget Trends
FY97-FY16



Fiscal Year	<u>I</u>	Equipment Budget	<u>% change</u>
FY97	\$	900,570	17.5%
FY98	\$	957,058	6.3%
FY99	\$	1,010,358	5.5%
FY00	\$	1,043,858	3.3%
FY01	\$	1,147,858	9.9%
FY02	\$	978,464	-14.7%
FY03	\$	954,166	-2.5%
FY04	\$	945,906	-0.9%
FY05	\$	950,796	0.5%
FY06	\$	942,796	-0.8%
FY07	\$	878,780	-6.8%
FY08	\$	944,488	7.4%
FY09	\$	930,488	-1.5%
FY10	\$	906,247	-2.6%
FY11	\$	874,233	-3.5%
FY12	\$	862,633	-1.3%
FY13	\$	815,883	-5.4%
FY14	\$	815,883	0.0%
FY15	\$	763,883	-6.4%
FY16	\$	714,583	-6.5%

Note: Includes equipment funds for residence halls, food service, Student Union, etc.

FY 2016 AUXILIARY REVENUE BY CATEGORY

RESIDENCE HALLS

Room and Board

\$19,455,000

This projection is based on an occupancy rate of 2,500 for residence halls and apartments. Spring occupancy is historically 93 percent of the fall semester.

<u>Investment Income</u>

\$ 80,000

Income from investment is projected to be comparable to previous year's total.

Off-Campus Student Meal Sales

\$ 610,000

This source represents income from purchase of residence hall meal cards by students who live off-campus. The projection is based on FY 2015 levels of sales.

Other Income

\$ 775,000

Revenue from deposits, processing fees, rentals, commissions, and small sources is projected to be down slightly from FY 2015.

TOTAL RESIDENCE HALL INCOME

\$20,920,000

STUDENT UNION

\$ 1,350,000

This revenue source includes the transfer of enrollment fees based on full-time equivalent (FTE) students. Total revenues are projected to be down slightly in FY16 and additional income sources include rentals, bookstore, and food service commission.

RECREATION CENTER

\$ 1,225,000

Funds for operation of the Recreation Center and repayment of construction bonds come primarily from the transfer of enrollment fees based on FTE students. Other sources of income include rental of the facility to outside groups and faculty/staff membership fees.

SERVICE DEPARTMENTS

\$ 682,000

Several service departments are operated as auxiliary enterprises. Currently this includes Printing Services and the University Press. Revenue is projected to be level for FY16.

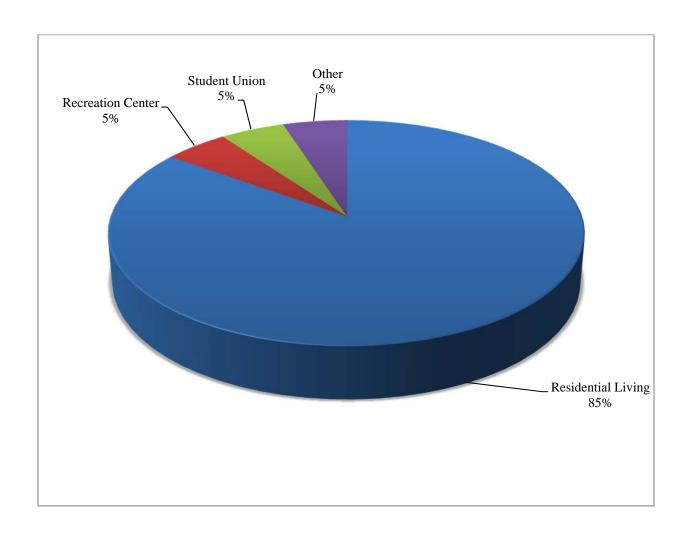
GRAND TOTAL AUXILIARY REVENUE

\$24,177,000

FY 2016 AUXILIARY EXPENDITURES BY AREA

	Personal Services	Equipment	Operations	Total
Residential Living	3,352,225	548,468	12,949,414	16,850,107
Residential Living Bond Payments	0	0	3,624,131	3,624,131
Student Union	335,629	131,115	491,575	958,319
Student Union Bond Payment	0	0	315,102	315,102
Printing Services	206,401	5,000	260,000	471,401
Auxiliary Administration	94,606	0	8,589	103,195
University Press	211,549	0	0	211,549
Other Auxiliary	3,000	0	28,000	31,000
Recreation Center	454,590	30,000	214,022	698,612
Recreation Center Reserve	0	0	500,000	500,000
Transfer/Surplus	0	0	413,584	413,584
TOTAL	4,658,000	714,583	18,804,417	24,177,000

Table 8
FY 2016 AUXILIARY EXPENSES
BY MAJOR AREA



FISCAL YEAR 2016 RESTRICTED FUND BUDGET

Executive Summary

This budget includes funds from outside grants and other sources (state and federal) which are restricted in nature. Examples include federal programs such as McNair and Upward Bound and state-funded activities such as the Regional Professional Development Center. Due to the nature of these programs and the fact that the federal fiscal year does not match Truman's fiscal year, all revenues in this budget are estimated.

Projected Restricted Revenues and Expenditures

Major activities supported through restricted funds include the following:

<u>Upward Bound</u> \$ 383,818

This program is part of the federal TRIO program funded by the Department of Education. It is designed to assist high school students in building the skills and motivation necessary for college success.

McNair \$ 255,000

Truman has received McNair funding since 1992. The program is designed to provide disadvantaged college students with preparation for graduate programs.

Regional Professional Development Center

\$ 888,200

The Regional Professional Development Center is operated in conjunction with Truman's School of Health Sciences and Education. The center is funded by the Missouri Department of Elementary and Secondary Education and provides training and support to public schools in the northeast region. Any fee income generated by Regional Professional Development Center activities is restricted and must be returned to the state if not used for the program.

NSF-Preparing & Advancing Scholars in Mathematics & Computer Science

\$ 146,786

This grant will identify, recruit, nurture and educate talented young students and place them in academic and professional careers in mathematical and computer science.

NSF-Robert Noyce Scholars Program for Secondary Mathematics & Physics Teaching \$ 258,254

This project will strive to impact physics and mathematics teacher shortages in Missouri and nationwide by creating a dual mathematics/physics secondary teacher preparation tract. The program will recruit and support students following this new contract.

NSF-Supporting Early Career STEM Majors

\$ 131,535

The goal of the S-STEM scholarship program at Truman State University is to increase the number of academically talented students who successfully complete a STEM baccalaureate degree and to increase the diversity of the STEM student body at Truman. The project supports talented students with demonstrated financial need who are majoring in Biology, Chemistry, Physics or related interdisciplinary programs.

Pell \$4,500,000

Pell Grants are provided from federal funds to eligible students based on need. This amount is a projection as awards are contingent on the number of qualifying students enrolled.

<u>\$ 101,284</u>

Supplemental Educational Opportunities Grants are provided from federal funds to eligible students.

<u>Work Study</u> \$ 310,818

The College Work-Study Program includes federal funds to support part-time student workers.

Federal TEACH Grant

\$ 75,000

This grant provides up to \$4,000 to eligible undergraduate and graduate students who agree to teach specified high-need subjects at schools serving primarily disadvantaged populations for four years within eight years of graduation. This amount is a projection as awards are contingent on the number of qualifying students enrolled.

USA Funds – Hawthorne Foundation

\$ 200,000

Grants from the national nonprofit USA Funds will expand programs that accelerate degree completion, reduce college costs, and prepare students for high demand fields.

<u>Other</u> \$ 150,328

There are numerous smaller grants and contracts from foundations and governmental sources designed for instruction, research and public service activities. This includes programs supported by HUD, Missouri Foundation for Health, NSF, U.S. Small Business Administration, and USDA.

TOTAL ESTIMATED FY 2016 RESTRICTED

\$7,401,023

FISCAL YEAR 2016 ESTIMATED RESTRICTED REVENUE AND EXPENDITURES

Area or Program	FY 2016 Estimate
Upward Bound	\$ 383,818
McNair	\$ 255,000
Regional Professional Development Center	\$ 888,200
NSF Preparing & Advancing Scholars	\$ 146,786
NSF-Robert Noyce Scholars Program	\$ 258,254
NSF-Supporting Early Career STEM Majors	\$ 131,535
Pell	\$4,500,000
SEOG	\$ 101,284
Work-Study	\$ 310,818
Federal TEACH Grant	\$ 75,000
USA Funds – Hawthorne Foundation	\$ 200,000
Other	\$ 150,328
TOTAL	\$7,401,023

COMBINED OPERATING BUDGET SUMMARY

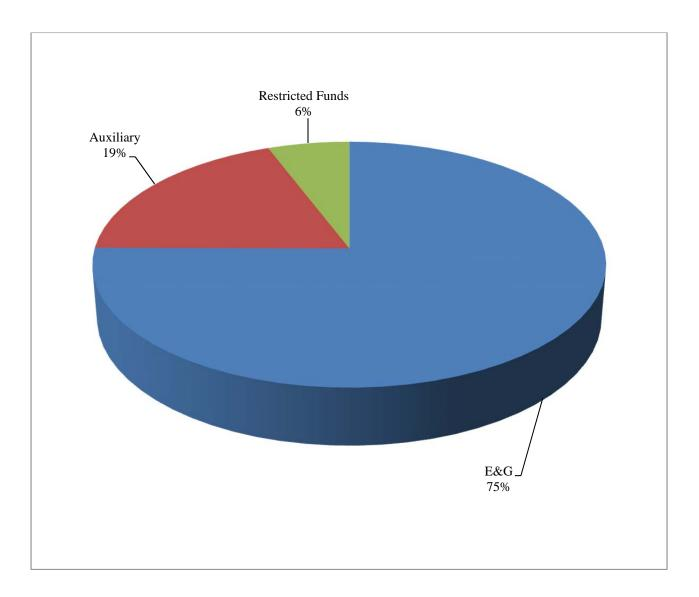
The combined operating budget for Fiscal Year 2016 totals \$126,880,023.

Education and General	\$ 95,302,000
Auxiliary	\$ 24,177,000
Restricted Funds	\$ 7,401,023
Total	\$126,880,023

Table 9 illustrates the combined operating budget distributed by type, and the Education and General budget represent 75% of the total.

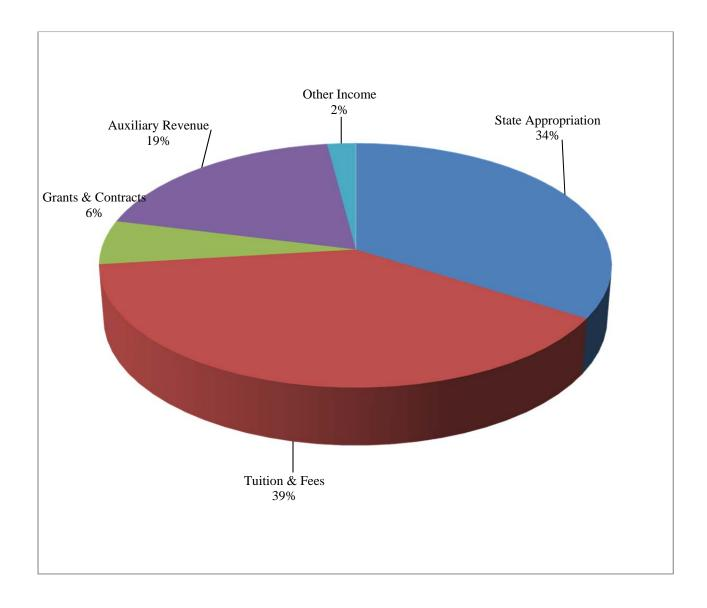
Projected revenues are equal to the various operating budgets, and Table 10 illustrates the sources of revenue which are combined to produce the funds needed. Major sources, in descending order, are Student Tuition and Fees, State Appropriations, Auxiliary Revenue, Grants and Contracts, and Other Income.

Table 9
FY 2016 OPERATING BUDGETS



Operating Budget	\$ Amount
E&G	\$95,302,000
Auxiliary	\$24,177,000
Restricted Funds	\$ 7,401,023

Table 10 FY 2016 Revenue Sources



Revenue Sources	\$ Amount
State Appropriation	\$43,110,124
Tuition & Fees	\$49,600,000
Grants & Contracts	\$ 7,401,023
Auxiliary Revenue	\$24,177,000
Other Income	\$ 2,591,876



2015-2016 Policy for Faculty and Exempt Staff Salaries

Full-time and part-time faculty salaries for the 2014-2015 academic year will be increased by 1.2%, with the exception of those already under contract for FY16.

Full-time staff salaries for the 2014-2015 fiscal year will be increased annually by 1.2% with the exception of those already under contract for FY16.

Part-time staff salaries for the 2014-2015 fiscal year will be increased by 1.2%.

Equity Adjustments:

The President of the University may grant adjustments in salaries to a limited number of faculty or staff members, when required for the purposes of equity and fairness. Such adjustments made by the President are to be reported to the Board at its next regular meeting.

Promotion Adjustments:

Faculty members who are promoted in rank for the 2015-2016 academic year (excluding those whose salaries for the 2015-2016 academic year have been established by separate agreement) are to be given the following increases in their salaries for the 2015-2016 academic year:

Academic Promotion	Amount
Instructor to Assistant Professor	\$1,000
Assistant Professor to Associate Professor	\$2,700
Associate Professor to Professor	\$5,400

Note: The amounts for those promoted to Associate increased by \$200 and to Professor by \$400.

2015-2016 Policy for Hourly Personnel Wage Rates

The standard starting wage for employees in clerical, secretarial and similar office positions is to be as follows during the 2015-2016 fiscal year.

Grade	Title	Hourly
A	Office Assistant 1	\$10.00
В	Office Assistant 2	\$10.25
С	Administrative Assistant 1	\$11.70
D	Administrative Assistant 2	\$13.30

Individuals above this scale who are non-exempt employees will receive an hourly wage rate increase of 1.2%.

2015-2016 Policy for Unit I Wage Rates

The hourly wage rates for employees in Unit I are to be the following amounts during the 2015-2016 fiscal year.

WAGE RATES FOR UNIT I

Wage Status	Controls Technician		
Probationary	\$16.50	\$11.95	
Step 1	\$17.40	\$12.35	
Step 2	\$18.40	\$12.85	
Step 3	\$19.50	\$13.45	
Above Scale	*	*	
Wage Status	System Trades	Building Trades	
Probationary	\$11.94	\$11.54	
Step 1	\$12.56	\$12.05	
Step 2	\$13.44	\$12.83	
Step 3	\$14.15	\$13.42	
Above Scale	*	*	
Wage Status	Groundskeeper	Mover/Laborer	<u>Housekeeper</u>
Probationary	\$ 9.69	\$ 9.47	\$ 9.29
Step 1	\$10.00	\$ 9.78	\$ 9.62
Step 2	\$10.61	\$10.39	\$10.22
Step 3	\$11.08	\$10.90	\$10.73
Above Scale	*	*	*

Probationary = Starting Pay

Step 1 = After 90 days Probationary Period

Step $2 = 1^{st}$ year anniversary Step $3 = 2^{nd}$ year anniversary

Individuals on Step Schedule receive applicable increases on anniversary date.

^{*}Individuals above scale will receive an hourly wage rate increase of 1.2%.

2015-2016 Policy for Off-Campus and Workshop Faculty Salaries

Instructors of off-campus courses and workshops are to be paid the following salaries during the 2015-2016 Fiscal Year.

Status	Teaching Experience for the University	Salary for each Credit Hour of Instruction
University Faculty Member		\$ 925
Non-University Faculty Member	Less than 5 years	\$ 925
	5 years or more but Less than 10 years	\$ 975
	10 years or more	\$1000

The 2015-2016 rates require a minimum of 20 students, with the salary decreased by 1/20 for each student fewer than 20 for off-campus Professional Development classes.

University faculty teaching workshops are paid at the rate of \$925 per credit hour provided tuition and fees cover the faculty member's salary and benefit costs.